
Test Report: PMP40543 Automotive 15-W USB Type-C[™] and 12-W USB Type-A Charger Reference Design

TEXAS INSTRUMENTS

Description

This reference design is for an automotive USB Type-C and USB Type-A charger in 45-mm×45-mm dimension. The TPS25833-Q1 is used in each port as DC-DC regulator and port controller. The efficiency of the solution is 93.2% at 27-W output, which leads to only 40.8°C temperature rise. In an 85°C environment, the highest temperature on the board is 126.4°C. Programmable cable droop compensation helps portable devices charge at optimum current and voltage under heavy loads. A negative temperature coefficient (NTC) thermistor is implemented for intelligent thermal management to reprogram the output current limit.



An IMPORTANT NOTICE at the end of this TI reference design addresses authorized use, intellectual property matters and other important disclaimers and information.

Automotive 15-W USB Type-C[™] and 12-W USB Type-A Charger Reference Design Copyright © 2019, Texas Instruments Incorporated



1 Test Prerequisites

1.1 Voltage and Current Requirements

PARAMETER	SPECIFICATIONS
Input Voltage	6~36 Vdc
Port 1 Output Voltage	5 Vdc
Port 1 Maximum Output Current	3 A
Port 2 Output Voltage	5 Vdc
Port 2 Maximum Output Current	2.4 A
Switching Frequency	400k Hz

Table 1.Voltage and Current Requirements

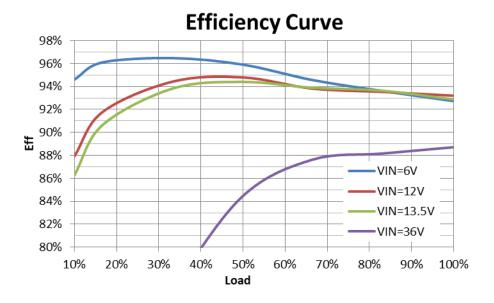
1.2 Required Equipment

- Multi-meter (current): Fluke 287C
- Multi-meter (voltage): Fluke 287C
- DC Source: Chroma 62006P-100-25
- E-Load: Chroma 63105A module
- Oscilloscope: Tektronix DPO3054
- Electrical Thermography: Fluke TiS55
- Thermal Data Acquisition: Agilent 34970A



2 Testing and Results

2.1 Efficiency Graphs



2.2 Efficiency Da	ita
-------------------	-----

z Efficiency Data						
V _{IN} (V)	I _{IN} (A)	V _{OUT1} (V)	Ι _{ουτ1} (Α)	V _{OUT2} (V)	Ι _{ΟUT2} (Α)	Eff
5.994	5.115	5.291	2.992	5.257	2.398	92.74%
5.994	4.197	5.258	2.492	5.231	1.997	93.61%
5.996	3.304	5.226	1.994	5.205	1.597	94.56%
5.997	2.428	5.189	1.496	5.175	1.199	95.91%
5.998	1.599	5.158	0.996	5.150	0.799	96.47%
5.994	0.798	5.126	0.498	5.125	0.399	96.09%
5.999	0.486	5.114	0.299	5.115	0.240	94.60%
6.006	0.020	5.094	0.001	5.099	0.000	
11.996	2.546	5.296	2.992	5.262	2.398	93.20%
11.997	2.101	5.263	2.492	5.235	1.997	93.53%
11.997	1.665	5.229	1.994	5.209	1.598	93.82%
11.998	1.229	5.192	1.496	5.178	1.199	94.80%
11.999	0.817	5.159	0.996	5.151	0.799	94.42%
11.995	0.418	5.127	0.498	5.125	0.399	91.76%
11.998	0.261	5.113	0.299	5.114	0.240	87.91%
12.001	0.030	5.094	0.000	5.099	0.000	



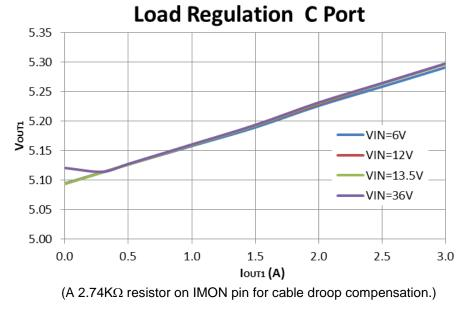
EXAS

NSTRUMENTS

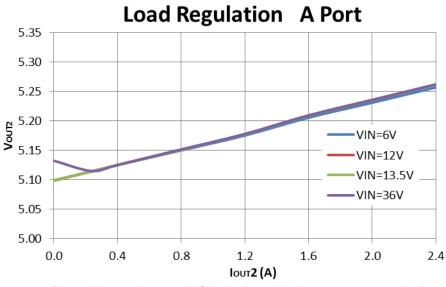
www.ti.com

13.4972.2715.2962.9925.2622.39892.88%13.4981.8655.2632.4925.2351.99793.63%13.4981.4795.2301.9945.2091.59793.89%13.4921.0975.1921.4965.1771.19994.40%13.4990.7315.1590.9965.1510.79993.81%13.5040.3765.1260.4985.1250.39990.62%13.5060.2375.1130.2995.1140.24086.24%13.5090.0315.0940.0005.0990.0000.45%36.0070.8905.2972.9925.2622.39888.81%36.0090.7385.2642.4925.2361.99788.70%36.0010.5915.2311.9945.2091.59788.16%36.0020.4435.1931.4965.1781.19987.62%36.0020.1675.1270.4985.1250.39976.31%36.0020.1135.1140.2995.1150.24067.64%36.0020.1135.1140.2995.1150.24067.64%							
13.4981.4795.2301.9945.2091.59793.89%13.4921.0975.1921.4965.1771.19994.40%13.4990.7315.1590.9965.1510.79993.81%13.5040.3765.1260.4985.1250.39990.62%13.5060.2375.1130.2995.1140.24086.24%13.5090.0315.0940.0005.0990.0000.45%36.0070.8905.2972.9925.2622.39888.81%36.0090.7385.2642.4925.2361.99788.70%36.0010.5915.2311.9945.2091.59788.16%36.0020.4435.1931.4965.1781.19987.62%36.0020.1675.1270.4985.1250.39976.31%36.0020.1135.1140.2995.1150.24067.64%	13.497	2.271	5.296	2.992	5.262	2.398	92.88%
13.4921.0975.1921.4965.1771.19994.40%13.4990.7315.1590.9965.1510.79993.81%13.5040.3765.1260.4985.1250.39990.62%13.5060.2375.1130.2995.1140.24086.24%13.5090.0315.0940.0005.0990.0000.45%	13.498	1.865	5.263	2.492	5.235	1.997	93.63%
13.4990.7315.1590.9965.1510.79993.81%13.5040.3765.1260.4985.1250.39990.62%13.5060.2375.1130.2995.1140.24086.24%13.5090.0315.0940.0005.0990.0000.45%36.0070.8905.2972.9925.2622.39888.81%36.0090.7385.2642.4925.2361.99788.70%36.0010.5915.2311.9945.2091.59788.16%36.0020.4435.1931.4965.1781.19987.62%36.0020.1675.1270.4985.1250.39976.31%36.0020.1135.1140.2995.1150.24067.64%	13.498	1.479	5.230	1.994	5.209	1.597	93.89%
13.5040.3765.1260.4985.1250.39990.62%13.5060.2375.1130.2995.1140.24086.24%13.5090.0315.0940.0005.0990.0000.45%36.0070.8905.2972.9925.2622.39888.81%36.0090.7385.2642.4925.2361.99788.70%36.0010.5915.2311.9945.2091.59788.16%36.0020.4435.1931.4965.1781.19987.62%36.0020.1675.1270.4985.1250.39976.31%36.0020.1135.1140.2995.1150.24067.64%	13.492	1.097	5.192	1.496	5.177	1.199	94.40%
13.5060.2375.1130.2995.1140.24086.24%13.5090.0315.0940.0005.0990.0000.45%36.0070.8905.2972.9925.2622.39888.81%36.0090.7385.2642.4925.2361.99788.70%36.0010.5915.2311.9945.2091.59788.16%36.0020.4435.1931.4965.1781.19987.62%36.0020.1675.1270.4985.1250.39976.31%36.0020.1135.1140.2995.1150.24067.64%	13.499	0.731	5.159	0.996	5.151	0.799	93.81%
13.5090.0315.0940.0005.0990.0000.45%36.0070.8905.2972.9925.2622.39888.81%36.0090.7385.2642.4925.2361.99788.70%36.0010.5915.2311.9945.2091.59788.16%36.0020.4435.1931.4965.1781.19987.62%36.0010.3055.1600.9965.1510.79984.42%36.0020.1675.1270.4985.1250.39976.31%36.0020.1135.1140.2995.1150.24067.64%	13.504	0.376	5.126	0.498	5.125	0.399	90.62%
36.0070.8905.2972.9925.2622.39888.81%36.0090.7385.2642.4925.2361.99788.70%36.0010.5915.2311.9945.2091.59788.16%36.0020.4435.1931.4965.1781.19987.62%36.0010.3055.1600.9965.1510.79984.42%36.0020.1675.1270.4985.1250.39976.31%36.0020.1135.1140.2995.1150.24067.64%	13.506	0.237	5.113	0.299	5.114	0.240	86.24%
36.0090.7385.2642.4925.2361.99788.70%36.0010.5915.2311.9945.2091.59788.16%36.0020.4435.1931.4965.1781.19987.62%36.0010.3055.1600.9965.1510.79984.42%36.0020.1675.1270.4985.1250.39976.31%36.0020.1135.1140.2995.1150.24067.64%	13.509	0.031	5.094	0.000	5.099	0.000	0.45%
36.0090.7385.2642.4925.2361.99788.70%36.0010.5915.2311.9945.2091.59788.16%36.0020.4435.1931.4965.1781.19987.62%36.0010.3055.1600.9965.1510.79984.42%36.0020.1675.1270.4985.1250.39976.31%36.0020.1135.1140.2995.1150.24067.64%							
36.0010.5915.2311.9945.2091.59788.16%36.0020.4435.1931.4965.1781.19987.62%36.0010.3055.1600.9965.1510.79984.42%36.0020.1675.1270.4985.1250.39976.31%36.0020.1135.1140.2995.1150.24067.64%	36.007	0.890	5.297	2.992	5.262	2.398	88.81%
36.0020.4435.1931.4965.1781.19987.62%36.0010.3055.1600.9965.1510.79984.42%36.0020.1675.1270.4985.1250.39976.31%36.0020.1135.1140.2995.1150.24067.64%	36.009	0.738	5.264	2.492	5.236	1.997	88.70%
36.0010.3055.1600.9965.1510.79984.42%36.0020.1675.1270.4985.1250.39976.31%36.0020.1135.1140.2995.1150.24067.64%	36.001	0.591	5.231	1.994	5.209	1.597	88.16%
36.0020.1675.1270.4985.1250.399 76.31% 36.0020.1135.1140.2995.1150.240 67.64%	36.002	0.443	5.193	1.496	5.178	1.199	87.62%
36.002 0.113 5.114 0.299 5.115 0.240 67.64%	36.001	0.305	5.160	0.996	5.151	0.799	84.42%
	36.002	0.167	5.127	0.498	5.125	0.399	76.31%
36.002 0.002 5.121 0.001 5.132 0.000	36.002	0.113	5.114	0.299	5.115	0.240	67.64%
	36.002	0.002	5.121	0.001	5.132	0.000	

Load Regulation 2.3



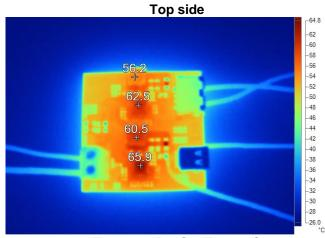




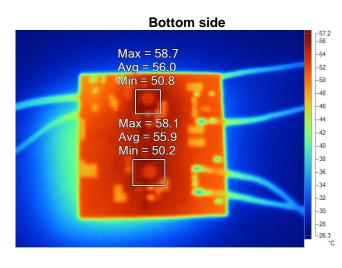


2.4 Thermal Images

Ta=25.1°C, 12V input, 3A+2.4A output (4-layer PCB, 2 oz copper on top and bottom layers, 1 oz copper on middle layers.)



T_{case_max}=65.9°C, ΔT=40.8°C



2.5 High Temp Test


Run the board in the 85°C test chamber; detect the temperature of IC and inductors with thermocouple to 34970A.

Component	T _{CASE}	ΔΤ
U1	126.4°C	41.4°C
L1	123.1°C	38.1°C
U2	125.9°C	40.9°C
L2	120.8°C	35.8°C

Ta=85°C Chamber, V input, 3A+2.4A output

2.6 Dimensions

The dimension of this board is 45mm (length)*45mm (width)*7.5mm (height, ignore J1).

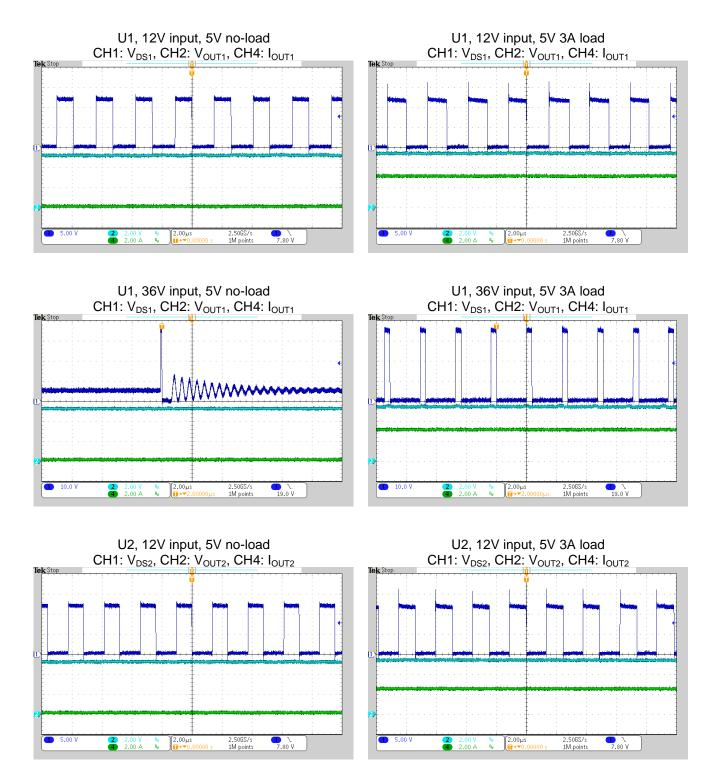




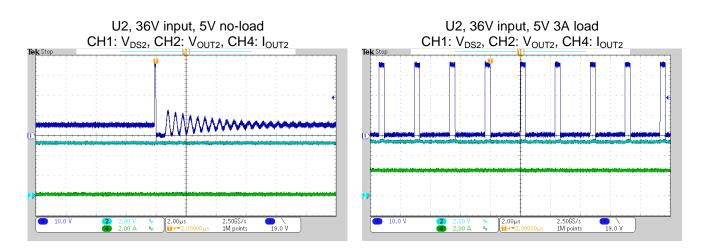
3 Waveforms

3.1 Switching

The waveforms of switching nodes at no load and full load condition are shown in following pictures.

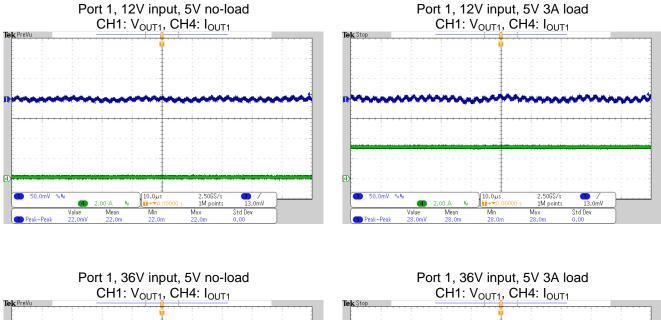


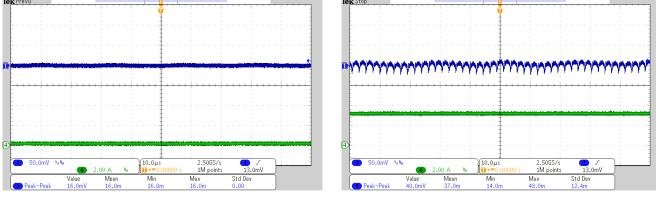




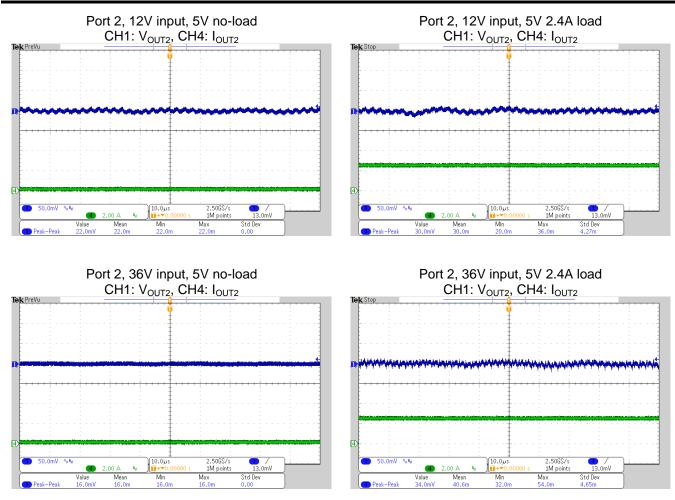
3.2 Output Voltage Ripple

The waveforms of output AC ripples at no load and full load condition are shown in following pictures.



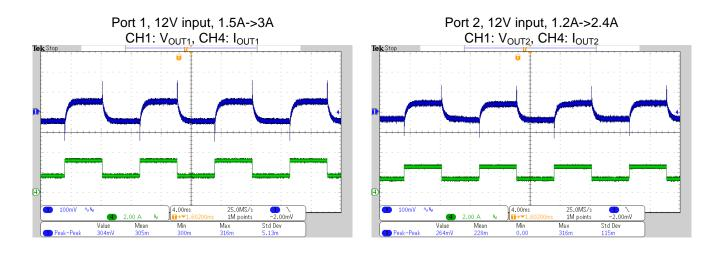






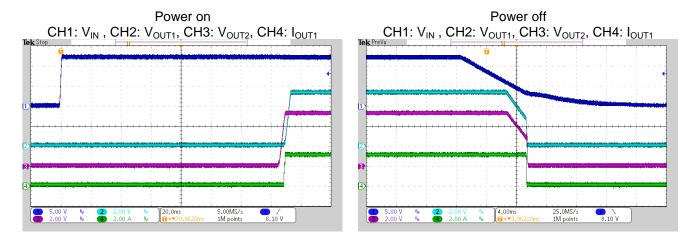
3.3 Load Transient

The waveforms of output AC ripples at load transient are shown in following pictures. The high current level is full load for 5ms; the low current level is half load for 5ms, with a slew rate of 0.1A/us.





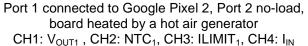
3.4 Power on/off

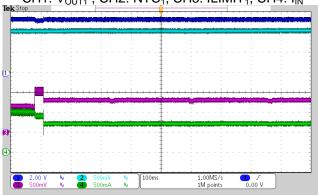



The waveforms of system power on and off with full load outputs are shown in following pictures.

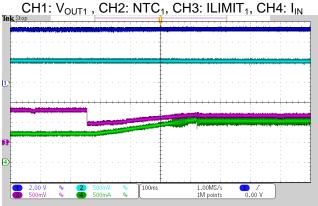
3.5 Thermal managements

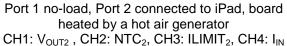
The waveforms of thermal managements are shown in following pictures. The test is simulated using a 150°C hot air generator.

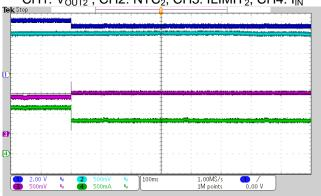


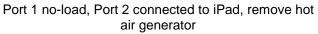


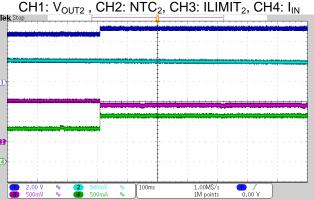












IMPORTANT NOTICE AND DISCLAIMER

TI PROVIDES TECHNICAL AND RELIABILITY DATA (INCLUDING DATASHEETS), DESIGN RESOURCES (INCLUDING REFERENCE DESIGNS), APPLICATION OR OTHER DESIGN ADVICE, WEB TOOLS, SAFETY INFORMATION, AND OTHER RESOURCES "AS IS" AND WITH ALL FAULTS, AND DISCLAIMS ALL WARRANTIES, EXPRESS AND IMPLIED, INCLUDING WITHOUT LIMITATION ANY IMPLIED WARRANTIES OF MERCHANTABILITY, FITNESS FOR A PARTICULAR PURPOSE OR NON-INFRINGEMENT OF THIRD PARTY INTELLECTUAL PROPERTY RIGHTS.

These resources are intended for skilled developers designing with TI products. You are solely responsible for (1) selecting the appropriate TI products for your application, (2) designing, validating and testing your application, and (3) ensuring your application meets applicable standards, and any other safety, security, or other requirements. These resources are subject to change without notice. TI grants you permission to use these resources only for development of an application that uses the TI products described in the resource. Other reproduction and display of these resources is prohibited. No license is granted to any other TI intellectual property right or to any third party intellectual property right. TI disclaims responsibility for, and you will fully indemnify TI and its representatives against, any claims, damages, costs, losses, and liabilities arising out of your use of these resources.

TI's products are provided subject to TI's Terms of Sale (https://www.ti.com/legal/termsofsale.html) or other applicable terms available either on ti.com or provided in conjunction with such TI products. TI's provision of these resources does not expand or otherwise alter TI's applicable warranties or warranty disclaimers for TI products.

Mailing Address: Texas Instruments, Post Office Box 655303, Dallas, Texas 75265 Copyright © 2021, Texas Instruments Incorporated