



QualiPHY Test Report

Overall result: Pass

DUT: SN65LVPE502

Comment:

Time of session start: 07/20/2010 16:01:50

Operator:

Temperature 25° C

Standard in use:

Run1:

Time of run 2010/07/20 16:02:16

Configuration in use: SN65LVPE502 Scope Only (TX Tests) (Copy)

Limits in use: ComplianceLimits

Oscilloscope Name: VISTAMASTERZi Model: SDA813ZI

Oscilloscope Serial #: VISTAMASTERZI
Computer: VISTAMASTERZI
Oscilloscope firmware version: 6.1.0.7 (Build 135672)
QualiPHY core version: 6.1.0.5 (Build 136410)

QualiPHY script version: 1.1.3.0

Stylesheet version: 1.2.0.5

Summary Table

[Hide Table]

Pass	Run #	Test	Measurement	Current Value	Test Criteria
/	1	1.3.1	Tj CP1	18.52 ps	x <= 132.00 ps
/	1	1.3.1	Rj (rms) CP1	1.115 ps	x <= 3.270 ps
/	1	1.3.1	Tj CP0	65.25 ps	x <= 132.00 ps
/	1	1.3.1	Rj (rms) CP0	982 fs	x <= 3.270 ps
/	1	1.3.1	Dj CP0	51.46 ps	x <= 86.00 ps
•	1	1.3.1	Min Pulse Time	189.138 ps	Informational Only
0	1	1.3.1	Avg UI	199.984 ps	Informational Only
/	1	1.3.2	Phase Jitter Slew Rate Max	399 µs/s	x = 0 µs/s +/- 10.000 ms/s
/	1	1.3.2	Phase Jitter Slew Rate Min	-409 μs/s	$x = 0 \mu s/s +/- 10.000 ms/s$
/	1	1.3.3	Tj CP1 SigTest	16.62 ps	x <= 132.00 ps
/	1	1.3.3	Rj (rms) CP1 SigTest	1.150 ps	x <= 3.270 ps
/	1	1.3.3	Tj CP0 SigTest	72.01 ps	x <= 132.00 ps
/	1	1.3.3	Rj (rms) CP0 SigTest	1.150 ps	x <= 3.270 ps
/	1	1.3.3	Dj DD CP0 SigTest	55.83 ps	x <= 86.00 ps
•	1	1.3.3	Min Time Between Crossovers (after channel) SigTest	189.301 ps	Informational Only
0	1	1.3.3	Avg UI SigTest	199.984 ps	Informational Only
0	1	1.3.3	Max PP Jitter SigTest	73.425 ps	Informational Only
/	1	1.3.4	Eye Diagram Mask Hits	0 hits	x = 0 hits
/	1	1.3.4	Eye Height	301 mV	100 mV <= x <= 1.200 V
/	1	1.3.5	Non Trans Violations SigTest	0 hits	x = 0 hits
/	1	1.3.5	Trans Violations SigTest	0 hits	x = 0 hits
•	1	1.3.5	Max Non Trans Voltage SigTest	325.5 mV	Informational Only
7	1	1.3.5	Min Non Trans Voltage SigTest	-327.5 mV	Informational Only
0	1	1.3.5	Max Trans Voltage SigTest	395.8 mV	Informational Only
0	1	1.3.5	Min Trans Voltage SigTest	-395.0 mV	Informational Only
0	1	1.3.5	Min Non Trans Upper Margin SigTest	104.0 mV	Informational Only
0	1	1.3.5	Min Non Trans Lower Margin SigTest	-104.1 mV	Informational Only
0	1	1.3.5	Min Trans Upper Margin SigTest	208.1 mV	Informational Only
7	1	1.3.5	Min Trans Lower Margin SigTest	-210.3 mV	Informational Only
7	1	1.4.1	Vtx-ac-cm-pp active	40.149 mV	Informational Only
	1	1.4.2	<u>Vtx-dc-cm</u>	0 mV	Informational Only

0					
7	1	1.5	Differential Voltage Deemphsized Level	657.0 mV	Informational Only
7	1	1.5	Differential Voltage Min	-327.0 mV	Informational Only
7	1	1.5	Differential Voltage Max	329.5 mV	Informational Only
7	1	1.5	Differential Voltage Full Swing Level	656.5 mV	Informational Only
•	1	1.5	De-emphasis Ratio	7 mdB	Informational Only

Details

Test 1.3 - Jitter and Eye Diagram Test

Test 1.3.1 - Jitter Test CP1

г	ı	n
┺	<u> </u>	μ



Measurement:	Tj CP1
Limit Name:	Тј
Current Value:	18.52 ps
Test Criteria:	x <= 132.00 ps
Timestamp:	07/20/2010 16:05:25
Run Number	1

[Up]



Measurement:	Rj (rms) CP1
Limit Name:	Rj
Current Value:	1.115 ps
Test Criteria:	x <= 3.270 ps
Timestamp:	07/20/2010 16:05:26
Run Number	1

Test 1.3.1 - Jitter Test CP0

[Up]



Measurement:	Tj CP0
Limit Name:	Тј
Current Value:	65.25 ps
Test Criteria:	x <= 132.00 ps
Timestamp:	07/20/2010 16:08:43
Run Number	1

[Up]



Measurement:	Rj (rms) CP0
Limit Name:	Rj
Current Value:	982 fs
Test Criteria:	x <= 3.270 ps
Timestamp:	07/20/2010 16:08:44
Run Number	1



Measurement:	Dj CPO
Limit Name:	Dj
Current Value:	51.46 ps
Test Criteria:	x <= 86.00 ps
Timestamp:	07/20/2010 16:08:45
Run Number	1



Measurement:	Min Pulse Time
Limit Name:	MinPulse
Current Value:	189.138 ps
Test Criteria:	Informational Only
Timestamp:	07/20/2010 16:08:45
Run Number	1

[Up]



Measurement:	Avg UI
Limit Name:	UI
Current Value:	199.984 ps
Test Criteria:	Informational Only
Timestamp:	07/20/2010 16:08:45
Run Number	1



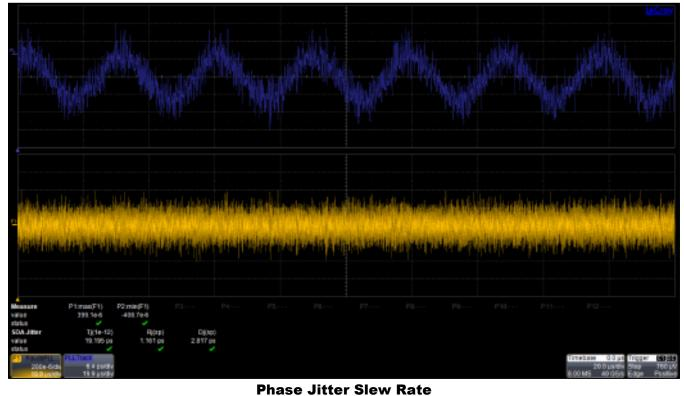
Jitter CP0Timestamp: 07/20/2010 16:08:45



Measurement:	Phase Jitter Slew Rate Max
Limit Name:	TcdrSlew
Current Value:	399 μs/s
Test Criteria:	$x = 0 \mu s/s +/- 10.000 ms/s$
Timestamp:	07/20/2010 16:05:58
Run Number	1



Measurement:	Phase Jitter Slew Rate Min
Limit Name:	TcdrSlew
Current Value:	-409 μs/s
Test Criteria:	$x = 0 \mu s/s +/- 10.000 ms/s$
Timestamp:	07/20/2010 16:06:00
Run Number	1



Timestamp: 07/20/2010 16:06:00



Measurement:	Tj CP1 SigTest
Limit Name:	Тј
Current Value:	16.62 ps
Test Criteria:	x <= 132.00 ps
Timestamp:	07/20/2010 16:06:14
Run Number	1

[Up]



Measurement:	Rj (rms) CP1 SigTest
Limit Name:	Rj
Current Value:	1.150 ps
Test Criteria:	x <= 3.270 ps
Timestamp:	07/20/2010 16:06:15
Run Number	1

Test 1.3.3 - SigTest Jitter Test CP0

[Up]



Measurement:	Tj CP0 SigTest
Limit Name:	Тј
Current Value:	72.01 ps
Test Criteria:	x <= 132.00 ps
Timestamp:	07/20/2010 16:09:15
Run Number	1

[Up]



Measurement:	Rj (rms) CP0 SigTest
Limit Name:	Rj
Current Value:	1.150 ps
Test Criteria:	x <= 3.270 ps
Timestamp:	07/20/2010 16:09:16
Run Number	1

[Up]



Measurement:	Dj DD CP0 SigTest
Limit Name:	Dj
Current Value:	55.83 ps
Test Criteria:	x <= 86.00 ps
Timestamp:	07/20/2010 16:09:17
Run Number	1

[Up]



Measurement:	Min Time Between Crossovers (after channel) SigTest
Limit Name:	InfoOnlyS
Current Value:	189.301 ps
Test Criteria:	Informational Only
Timestamp:	07/20/2010 16:09:19
Run Number	1



Measurement:	Avg UI SigTest
Limit Name:	UI
Current Value:	199.984 ps
Test Criteria:	Informational Only
Timestamp:	07/20/2010 16:09:20
Run Number	1

[Up]



Measurement:	Max PP Jitter SigTest
Limit Name:	InfoOnlyS
Current Value:	73.425 ps
Test Criteria:	Informational Only
Timestamp:	07/20/2010 16:09:21
Run Number	1

Test 1.3.4 - Eye Diagram Test

[Up]

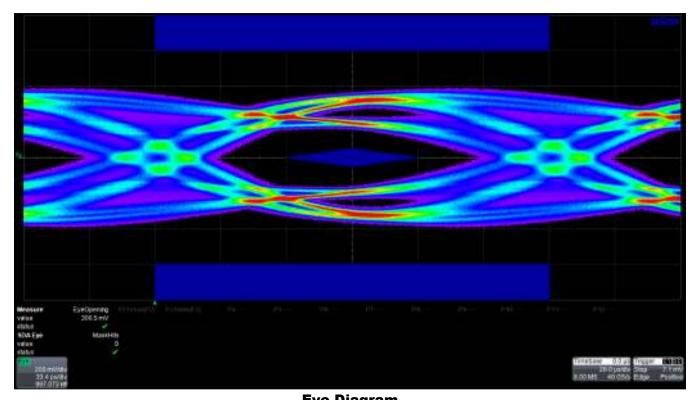


Measurement:	Eye Diagram Mask Hits
Limit Name:	MaskHits
Current Value:	0 hits
Test Criteria:	x = 0 hits
Timestamp:	07/20/2010 16:08:55
Run Number	1

[Up]



Measurement:	Eye Height
Limit Name:	EyeHeight
Current Value:	301 mV
Test Criteria:	100 mV <= x <= 1.200 V
Timestamp:	07/20/2010 16:08:55
Run Number	1



Eye DiagramTimestamp: 07/20/2010 16:08:56

Test 1.3.5 - SigTest Eye Diagram Test

[Up]



Measurement:	Non Trans Violations SigTest
Limit Name:	MaskHits
Current Value:	0 hits
Test Criteria:	x = 0 hits
Timestamp:	07/20/2010 16:09:38
Run Number	1

[Up]



Measurement:	Trans Violations SigTest
Limit Name:	MaskHits
Current Value:	0 hits
Test Criteria:	x = 0 hits
Timestamp:	07/20/2010 16:09:39
Run Number	1

[Up]



Measurement:	Max Non Trans Voltage SigTest
Limit Name:	InfoOnlyV
Current Value:	325.5 mV
Test Criteria:	Informational Only
Timestamp:	07/20/2010 16:09:41
Run Number	1

[Up]



Measurement:	Min Non Trans Voltage SigTest
Limit Name:	InfoOnlyV
Current Value:	-327.5 mV
Test Criteria:	Informational Only
Timestamp:	07/20/2010 16:09:42
Run Number	1

[Up]



Measurement:	Max Trans Voltage SigTest
Limit Name:	InfoOnlyV
Current Value:	395.8 mV
Test Criteria:	Informational Only
Timestamp:	07/20/2010 16:09:43
Run Number	1



Measurement:	Min Trans Voltage SigTest
Limit Name:	InfoOnlyV
Current Value:	-395.0 mV
Test Criteria:	Informational Only
Timestamp:	07/20/2010 16:09:44
Run Number	1

[Up]



Measurement:	Min Non Trans Upper Margin SigTest
Limit Name:	InfoOnlyV
Current Value:	104.0 mV
Test Criteria:	Informational Only
Timestamp:	07/20/2010 16:09:46
Run Number	1

[Up]



Measurement:	Min Non Trans Lower Margin SigTest
Limit Name:	InfoOnlyV
Current Value:	-104.1 mV
Test Criteria:	Informational Only
Timestamp:	07/20/2010 16:09:47
Run Number	1

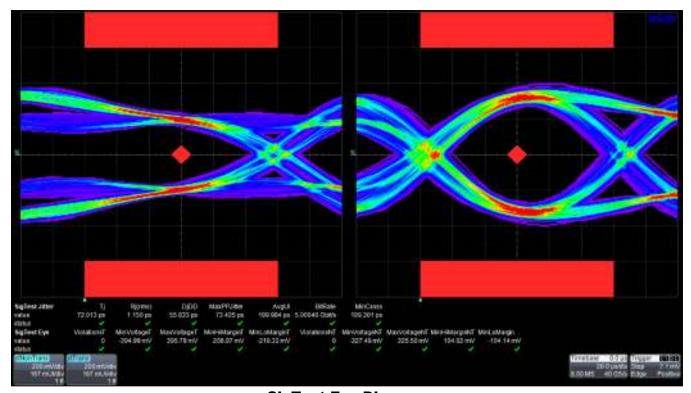
[Up]



Measurement:	Min Trans Upper Margin SigTest
Limit Name:	InfoOnlyV
Current Value:	208.1 mV
Test Criteria:	Informational Only
Timestamp:	07/20/2010 16:09:48
Run Number	1



Measurement:	Min Trans Lower Margin SigTest
Limit Name:	InfoOnlyV
Current Value:	-210.3 mV
Test Criteria:	Informational Only
Timestamp:	07/20/2010 16:09:49
Run Number	1



SigTest Eye Diagram Timestamp: 07/20/2010 16:09:50

Test 1.4 - Common Mode Voltage Tests

Test 1.4.1 - AC Common Mode Voltage Test

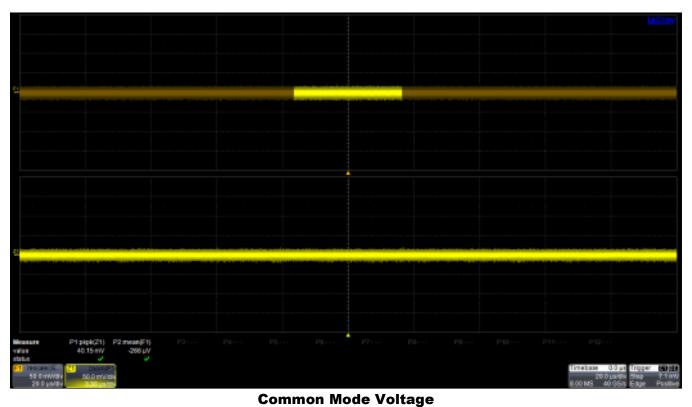
[Up]

	Measurement:	Vtx-ac-cm-pp active
	Limit Name:	Vtx-ac-cm-pp
	Current Value:	40.149 mV
	Test Criteria:	Informational Only
	Timestamp:	07/20/2010 16:10:11
	Run Number	1

Test 1.4.2 - DC Common Mode Voltage Test

[Up]

	Measurement:	Vtx-dc-cm
	Limit Name:	Vtx-dc-cm
	Current Value:	0 mV
	Test Criteria:	Informational Only
	Timestamp:	07/20/2010 16:10:13
	Run Number	1

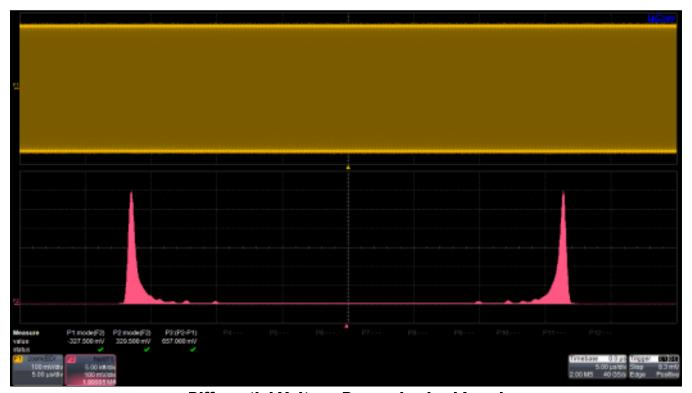


Timestamp: 07/20/2010 16:10:13

Test 1.5 - Differential Voltage Swing and De-emphasis Test



Measurement:	Differential Voltage Deemphsized Level
Limit Name:	InfoOnlyV
Current Value:	657.0 mV
Test Criteria:	Informational Only
Timestamp:	07/20/2010 16:11:35
Run Number	1



Differential Voltage De-emphasized Level

Timestamp: 07/20/2010 16:11:36

[Up]



Measurement:	Differential Voltage Min
Limit Name:	InfoOnlyV
Current Value:	-327.0 mV
Test Criteria:	Informational Only
Timestamp:	07/20/2010 16:12:14
Run Number	1

[Up]



Measurement:	Differential Voltage Max
Limit Name:	InfoOnlyV
Current Value:	329.5 mV
Test Criteria:	Informational Only
Timestamp:	07/20/2010 16:12:14
Run Number	1

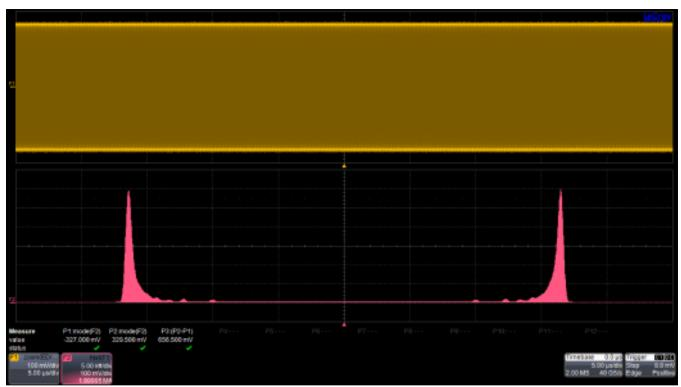
[Up]



Measurement:	Differential Voltage Full Swing Level		
Limit Name:	Vtx-diff-pp		
Current Value:	656.5 mV		
Test Criteria:	Informational Only		
Timestamp:	07/20/2010 16:12:14		
Run Number	1		



Measurement:	De-emphasis Ratio
Limit Name:	Vtx-de-ratio
Current Value:	7 mdB
Test Criteria:	Informational Only
Timestamp:	07/20/2010 16:12:14
Run Number	1



Differential Voltage Full Swing LevelTimestamp: 07/20/2010 16:12:14

--- End of report ---

IMPORTANT NOTICE

Texas Instruments Incorporated and its subsidiaries (TI) reserve the right to make corrections, modifications, enhancements, improvements, and other changes to its products and services at any time and to discontinue any product or service without notice. Customers should obtain the latest relevant information before placing orders and should verify that such information is current and complete. All products are sold subject to TI's terms and conditions of sale supplied at the time of order acknowledgment.

TI warrants performance of its hardware products to the specifications applicable at the time of sale in accordance with TI's standard warranty. Testing and other quality control techniques are used to the extent TI deems necessary to support this warranty. Except where mandated by government requirements, testing of all parameters of each product is not necessarily performed.

TI assumes no liability for applications assistance or customer product design. Customers are responsible for their products and applications using TI components. To minimize the risks associated with customer products and applications, customers should provide adequate design and operating safeguards.

TI does not warrant or represent that any license, either express or implied, is granted under any TI patent right, copyright, mask work right, or other TI intellectual property right relating to any combination, machine, or process in which TI products or services are used. Information published by TI regarding third-party products or services does not constitute a license from TI to use such products or services or a warranty or endorsement thereof. Use of such information may require a license from a third party under the patents or other intellectual property of the third party, or a license from TI under the patents or other intellectual property of TI.

Reproduction of TI information in TI data books or data sheets is permissible only if reproduction is without alteration and is accompanied by all associated warranties, conditions, limitations, and notices. Reproduction of this information with alteration is an unfair and deceptive business practice. TI is not responsible or liable for such altered documentation. Information of third parties may be subject to additional restrictions.

Resale of TI products or services with statements different from or beyond the parameters stated by TI for that product or service voids all express and any implied warranties for the associated TI product or service and is an unfair and deceptive business practice. TI is not responsible or liable for any such statements.

TI products are not authorized for use in safety-critical applications (such as life support) where a failure of the TI product would reasonably be expected to cause severe personal injury or death, unless officers of the parties have executed an agreement specifically governing such use. Buyers represent that they have all necessary expertise in the safety and regulatory ramifications of their applications, and acknowledge and agree that they are solely responsible for all legal, regulatory and safety-related requirements concerning their products and any use of TI products in such safety-critical applications, notwithstanding any applications-related information or support that may be provided by TI. Further, Buyers must fully indemnify TI and its representatives against any damages arising out of the use of TI products in such safety-critical applications.

TI products are neither designed nor intended for use in military/aerospace applications or environments unless the TI products are specifically designated by TI as military-grade or "enhanced plastic." Only products designated by TI as military-grade meet military specifications. Buyers acknowledge and agree that any such use of TI products which TI has not designated as military-grade is solely at the Buyer's risk, and that they are solely responsible for compliance with all legal and regulatory requirements in connection with such use.

TI products are neither designed nor intended for use in automotive applications or environments unless the specific TI products are designated by TI as compliant with ISO/TS 16949 requirements. Buyers acknowledge and agree that, if they use any non-designated products in automotive applications, TI will not be responsible for any failure to meet such requirements.

Following are URLs where you can obtain information on other Texas Instruments products and application solutions:

Products		Applications	
Amplifiers	amplifier.ti.com	Audio	www.ti.com/audio
Data Converters	dataconverter.ti.com	Automotive	www.ti.com/automotive
DLP® Products	www.dlp.com	Communications and Telecom	www.ti.com/communications
DSP	<u>dsp.ti.com</u>	Computers and Peripherals	www.ti.com/computers
Clocks and Timers	www.ti.com/clocks	Consumer Electronics	www.ti.com/consumer-apps
Interface	interface.ti.com	Energy	www.ti.com/energy
Logic	logic.ti.com	Industrial	www.ti.com/industrial
Power Mgmt	power.ti.com	Medical	www.ti.com/medical
Microcontrollers	microcontroller.ti.com	Security	www.ti.com/security
RFID	www.ti-rfid.com	Space, Avionics & Defense	www.ti.com/space-avionics-defense
RF/IF and ZigBee® Solutions	www.ti.com/lprf	Video and Imaging	www.ti.com/video
		Wireless	www.ti.com/wireless-apps