

# Design PMP20071 Test Results

PMP20071 2xTPS546C20 1200mV 50A Test Report: TPS546C20 EVM modified for 1.2V 50A 425kHz per phase. Modified to match PMP20071 output Ls & Cs and loop compensation All testing at 10.8Vin unless otherwise mentioned

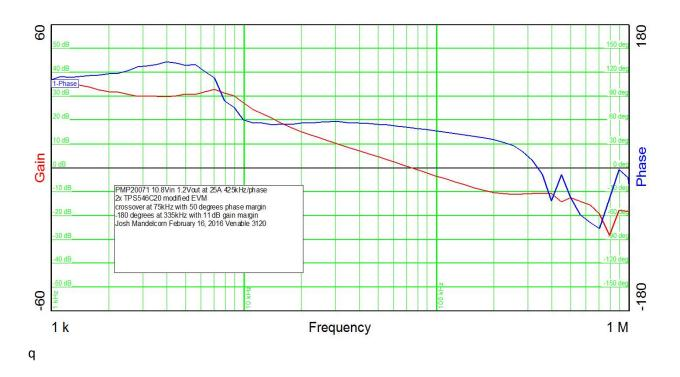
Start up with Enable at no load & Bode plot run at 25A load	page 2
Output ripple at full load	page 3
Full load thermal images with and without fan	page 4
GUI images during full load no fan run	page 5
Step load response	page 6
Load dump response	page 7
Efficiency data and summary graph	pages 8-12





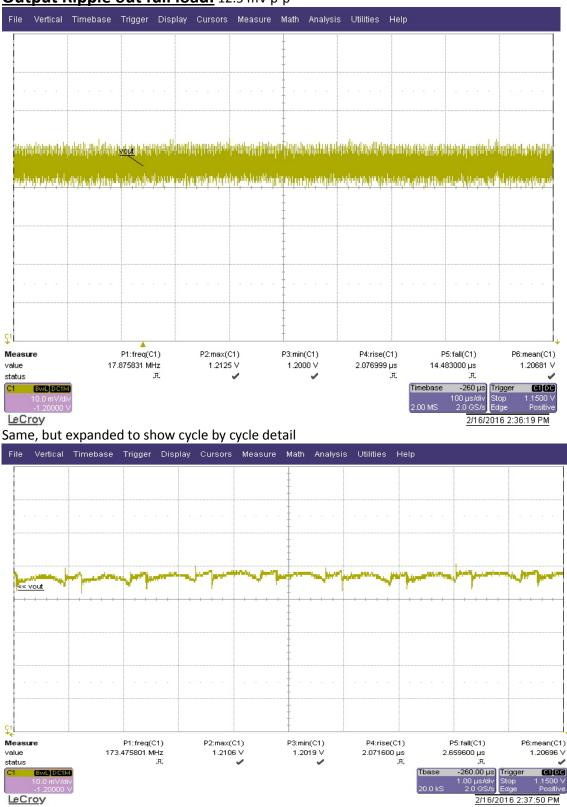
#### Start up no load: overshoot is less than the ripple: ~1.0 msec linear rise: target rise time 1 msec

## **Bode Plot**





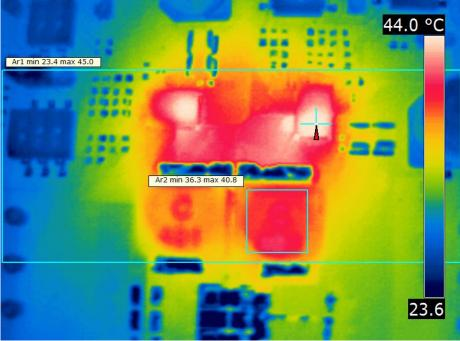
## Output Ripple out full load: 12.5 mV p-p





## Full Load Thermal images: with 1-2 M/sec fan


PMP20071 on mod EVM 10.8Vin 1.2V 50A 1-2 M/sec fan 10 minutes (emissivity set at 0.94) master TPS546C20 at 45 deg. C, slave at 44, inductor tops at 41 & 39



#### Q

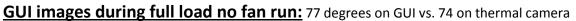
## Full load with no fan:

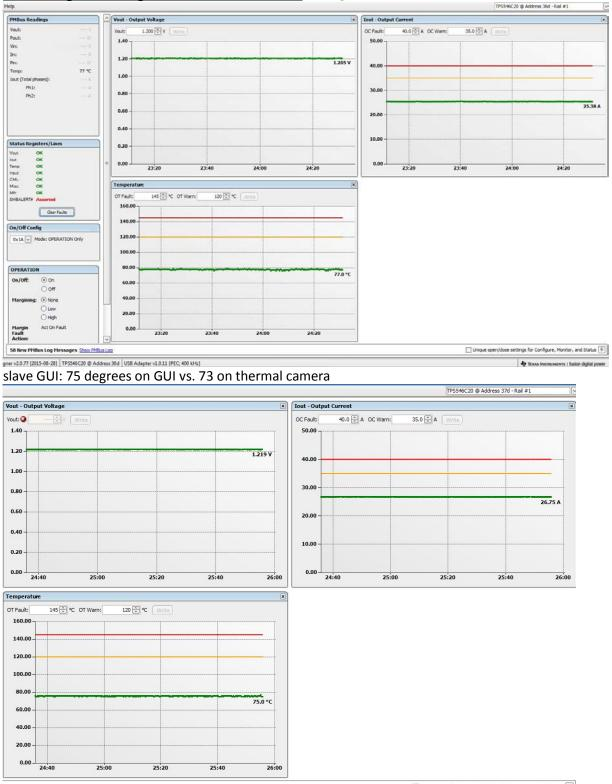
PMP20071 on mod EVM 10.8Vin 1.2V 50A no fan 20+ minutes master TPS546C20 at 74, slave at 73, inductor tops at 71 & 70



Josh Mandelcorn





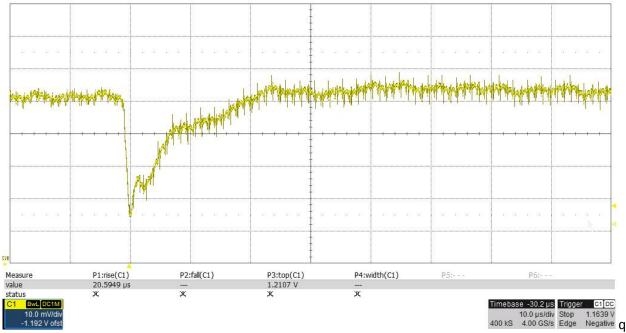


Q



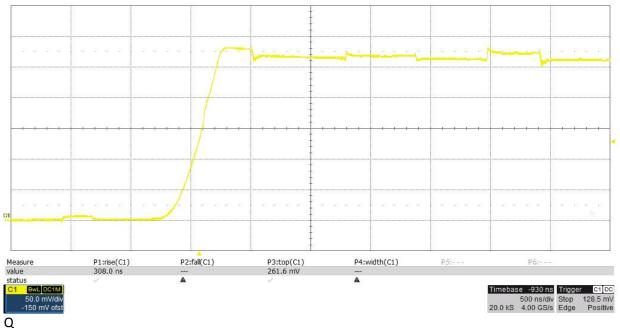
## Step load response:

12V 1.2Vout and 25A static load 25A additional load applied in less than 500 nsec Close in tip & barrel at C44 (ceramic output cap) 20 MHz BW Max 35mV Vout dip



#### Q

Waveform across 10 mOhm dynamic load tied to ground: 260mV increase in less than 500nsec Close in tip & barrel at added 10mOhm tied to ground and source of CSD16322 (drain of CSD16322 to Vout, gate has 1k to ground and is driven by Tektronix AFG3102 generator, with pulse of 1 msec wide every 20 msec, pulse high 1.265V x2, pulse low 0V, "leading" and "trailing" each 1.00 usec) 20 MHz BW

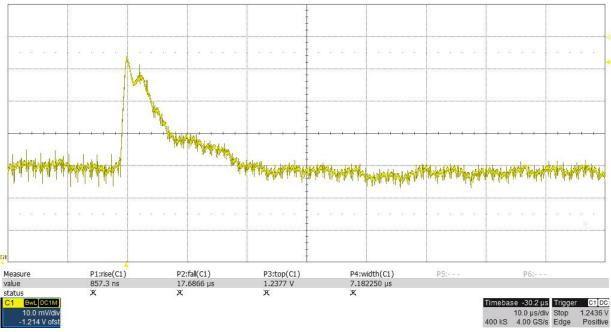




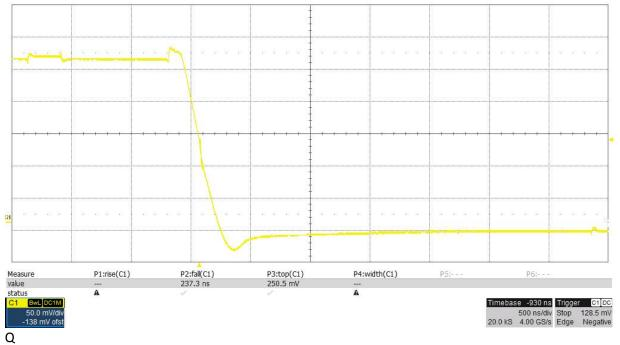
## Load dump response: 12Vin 1.2V from 51A to 25A in less than 500 nsec

Close in tip & barrel at C44 (ceramic output cap) 20 MHz BW

34mV peak overshoot



Waveform across 10 mOhm dynamic load tied to ground: 260mV decrease in less than 500nsec Close in tip & barrel at added 10mOhm tied to ground and source of CSD16322 (drain of CSD16322 to Vout, gate has 1k to ground and is driven by Tektronix AFG3102 generator, with pulse of 1 msec wide every 20 msec, pulse high 1.265V x2, pulse low 0V, "leading" and "trailing" each 1.00 usec) 20 MHz BW





## Efficiency data: 10.8Vin

NI. C.

No fan					
Vin V	lin A	Vout	lout A	eff %	loss W
10.804	0.114	1.203	0.000	N/A	1.229
10.803	0.339	1.203	1.966	64.525	1.300
10.803	0.571	1.203	3.967	77.356	1.396
10.803	0.806	1.203	5.965	82.428	1.529
10.803	1.042	1.203	7.965	85.116	1.675
10.803	1.277	1.203	9.964	86.857	1.813
10.803	1.513	1.203	11.965	88.076	1.948
10.802	1.749	1.203	13.964	88.896	2.098
10.802	1.987	1.203	15.965	89.464	2.261
10.802	2.226	1.203	17.966	89.851	2.441
10.802	2.467	1.203	19.964	90.100	2.639
10.802	2.710	1.203	21.965	90.248	2.855
10.801	2.955	1.203	23.966	90.321	3.089
10.801	3.201	1.203	25.964	90.326	3.345
10.801	3.450	1.203	27.965	90.286	3.620
10.801	3.700	1.203	29.964	90.203	3.915
10.801	3.952	1.203	31.962	90.083	4.233
10.800	4.207	1.203	33.965	89.934	4.574
10.800	4.464	1.203	35.964	89.755	4.939
10.800	4.723	1.203	37.965	89.561	5.324
10.800	4.984	1.203	39.966	89.344	5.736
10.799	5.248	1.203	41.967	89.108	6.173
10.799	5.514	1.203	43.967	88.856	6.636
10.799	5.783	1.203	45.969	88.588	7.127
10.799	6.054	1.204	47.969	88.305	7.646
10.798	6.328	1.204	49.973	88.015	8.190
า					

Q



## Efficiency data continued: 10.8Vin

with ~1 Meter per second airflow					
Vin V	lin A	Vout	lout A	eff %	loss W
10.804	0.114	1.203	0.000	N/A	1.230
10.803	0.339	1.202	1.955	64.188	1.312
10.803	0.571	1.203	3.956	77.155	1.409
10.803	0.805	1.202	5.956	82.315	1.539
10.803	1.041	1.202	7.956	85.049	1.682
10.803	1.277	1.203	9.957	86.801	1.821
10.803	1.512	1.203	11.959	88.056	1.951
10.802	1.749	1.203	13.959	88.887	2.099
10.802	1.986	1.203	15.961	89.465	2.261
10.802	2.226	1.203	17.963	89.862	2.437
10.802	2.466	1.203	19.962	90.121	2.632
10.802	2.709	1.203	21.962	90.282	2.843
10.801	2.953	1.203	23.963	90.367	3.072
10.801	3.199	1.203	25.962	90.388	3.321
10.801	3.446	1.203	27.962	90.357	3.590
10.801	3.696	1.203	29.961	90.280	3.880
10.801	3.947	1.203	31.960	90.179	4.187
10.800	4.201	1.203	33.966	90.046	4.517
10.800	4.457	1.203	35.967	89.893	4.865
10.800	4.714	1.203	37.968	89.715	5.236
10.800	4.974	1.203	39.968	89.522	5.628
10.800	5.235	1.203	41.970	89.314	6.041
10.799	5.499	1.203	43.969	89.085	6.482
10.799	5.765	1.203	45.971	88.848	6.942
10.799	6.033	1.203	47.972	88.598	7.428
10.799	6.303	1.203	49.977	88.342	7.935
ר					

Q



## Efficiency data continued: 13.2Vin

with ~1 Meter per second airflow					
Vin V	lin A	Vout	lout A	eff %	loss W
13.202	0.112	1.203	0.000	N/A	1.481
13.202	0.298	1.202	1.965	60.068	1.571
13.202	0.489	1.202	3.965	73.810	1.692
13.202	0.683	1.202	5.963	79.512	1.848
13.201	0.877	1.202	7.962	82.664	2.008
13.201	1.072	1.203	9.964	84.699	2.165
13.201	1.265	1.203	11.964	86.194	2.305
13.201	1.459	1.203	13.963	87.214	2.462
13.201	1.654	1.203	15.965	87.949	2.631
13.201	1.851	1.203	17.964	88.452	2.821
13.200	2.048	1.203	19.965	88.825	3.021
13.200	2.247	1.203	21.964	89.076	3.240
13.200	2.447	1.203	23.964	89.248	3.473
13.200	2.648	1.203	25.962	89.342	3.726
13.200	2.851	1.203	27.963	89.383	3.996
13.200	3.055	1.203	29.961	89.374	4.286
13.199	3.261	1.203	31.961	89.327	4.594
13.199	3.469	1.203	33.964	89.248	4.923
13.199	3.678	1.203	35.964	89.137	5.273
13.199	3.888	1.203	37.966	89.003	5.644
13.199	4.101	1.203	39.967	88.851	6.034
13.198	4.314	1.203	41.967	88.678	6.447
13.198	4.530	1.203	43.967	88.489	6.881
13.198	4.747	1.203	45.968	88.281	7.342
13.198	4.966	1.203	47.969	88.061	7.825
13.198	5.187	1.203	49.973	87.827	8.334
<b>`</b>					

Q



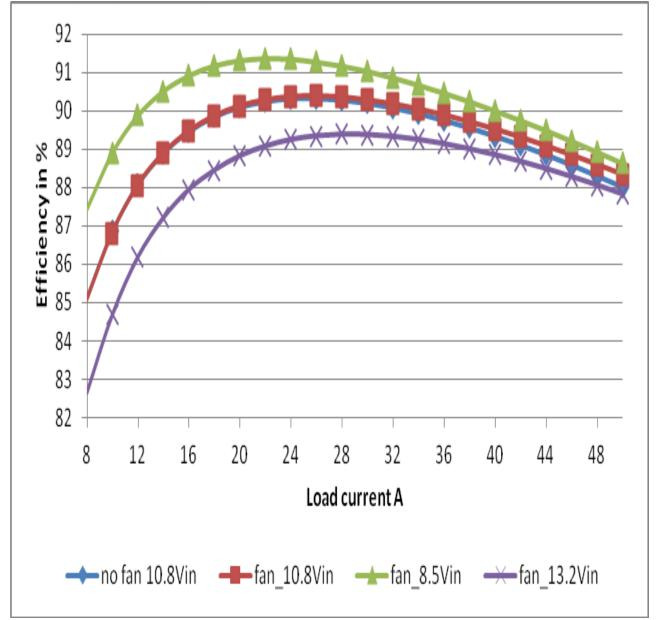
## Efficiency data continued: 8.5Vin

with ~1 Meter per second airflow					
Vin V	lin A	Vout	lout A	eff %	loss W
8.505	0.117	1.203	0.000	N/A	0.998
8.505	0.402	1.203	1.965	69.153	1.054
8.504	0.694	1.202	3.965	80.842	1.130
8.504	0.989	1.203	5.963	85.245	1.241
8.504	1.288	1.203	7.962	87.453	1.374
8.504	1.585	1.203	9.964	88.916	1.494
8.503	1.882	1.203	11.962	89.886	1.619
8.503	2.182	1.203	13.963	90.520	1.759
8.503	2.483	1.203	15.963	90.926	1.916
8.503	2.787	1.203	17.965	91.181	2.090
8.503	3.092	1.203	19.964	91.317	2.283
8.502	3.401	1.203	21.965	91.367	2.496
8.502	3.711	1.203	23.964	91.352	2.729
8.502	4.024	1.203	25.962	91.277	2.984
8.502	4.339	1.203	27.962	91.173	3.256
8.501	4.656	1.203	29.961	91.037	3.548
8.501	4.976	1.203	31.959	90.866	3.864
8.501	5.300	1.203	33.964	90.677	4.200
8.501	5.625	1.203	35.963	90.468	4.558
8.500	5.953	1.203	37.964	90.246	4.936
8.500	6.283	1.203	39.965	90.006	5.338
8.500	6.617	1.203	41.966	89.755	5.762
8.499	6.953	1.203	43.966	89.495	6.208
8.499	7.292	1.203	45.967	89.218	6.683
8.499	7.634	1.203	47.968	88.932	7.181
8.499	7.980	1.203	49.972	88.638	7.706
$\sim$					

Q



## Efficiency Graph summary of all 4 runs:



#### IMPORTANT NOTICE AND DISCLAIMER

TI PROVIDES TECHNICAL AND RELIABILITY DATA (INCLUDING DATASHEETS), DESIGN RESOURCES (INCLUDING REFERENCE DESIGNS), APPLICATION OR OTHER DESIGN ADVICE, WEB TOOLS, SAFETY INFORMATION, AND OTHER RESOURCES "AS IS" AND WITH ALL FAULTS, AND DISCLAIMS ALL WARRANTIES, EXPRESS AND IMPLIED, INCLUDING WITHOUT LIMITATION ANY IMPLIED WARRANTIES OF MERCHANTABILITY, FITNESS FOR A PARTICULAR PURPOSE OR NON-INFRINGEMENT OF THIRD PARTY INTELLECTUAL PROPERTY RIGHTS.

These resources are intended for skilled developers designing with TI products. You are solely responsible for (1) selecting the appropriate TI products for your application, (2) designing, validating and testing your application, and (3) ensuring your application meets applicable standards, and any other safety, security, or other requirements. These resources are subject to change without notice. TI grants you permission to use these resources only for development of an application that uses the TI products described in the resource. Other reproduction and display of these resources is prohibited. No license is granted to any other TI intellectual property right or to any third party intellectual property right. TI disclaims responsibility for, and you will fully indemnify TI and its representatives against, any claims, damages, costs, losses, and liabilities arising out of your use of these resources.

TI's products are provided subject to TI's Terms of Sale (https://www.ti.com/legal/termsofsale.html) or other applicable terms available either on ti.com or provided in conjunction with such TI products. TI's provision of these resources does not expand or otherwise alter TI's applicable warranties or warranty disclaimers for TI products.

Mailing Address: Texas Instruments, Post Office Box 655303, Dallas, Texas 75265 Copyright © 2021, Texas Instruments Incorporated