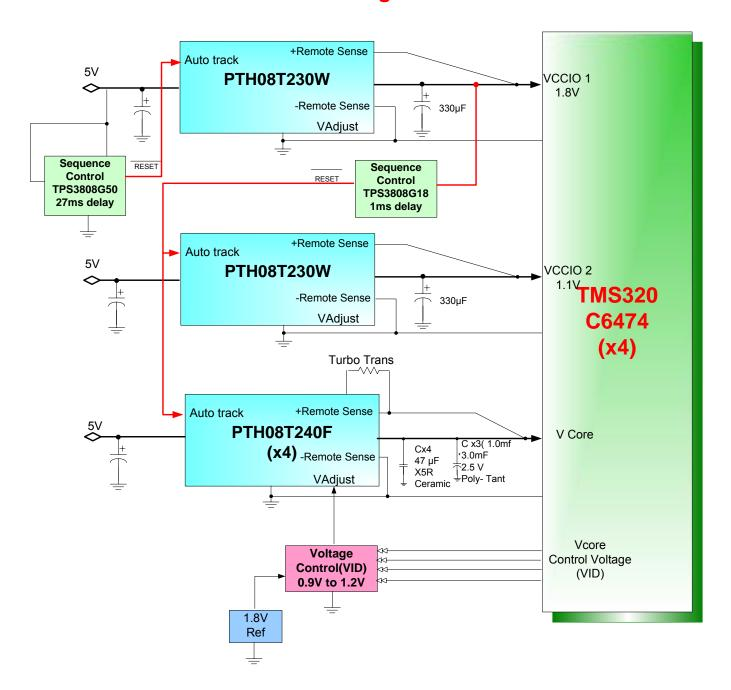


Texas Instruments HPA 27715 Diehl Road Warrenville, IL 60555 Tel. 630/393-6901 Fax 630/393-6530

TMS320C6474 DSP Reference Design



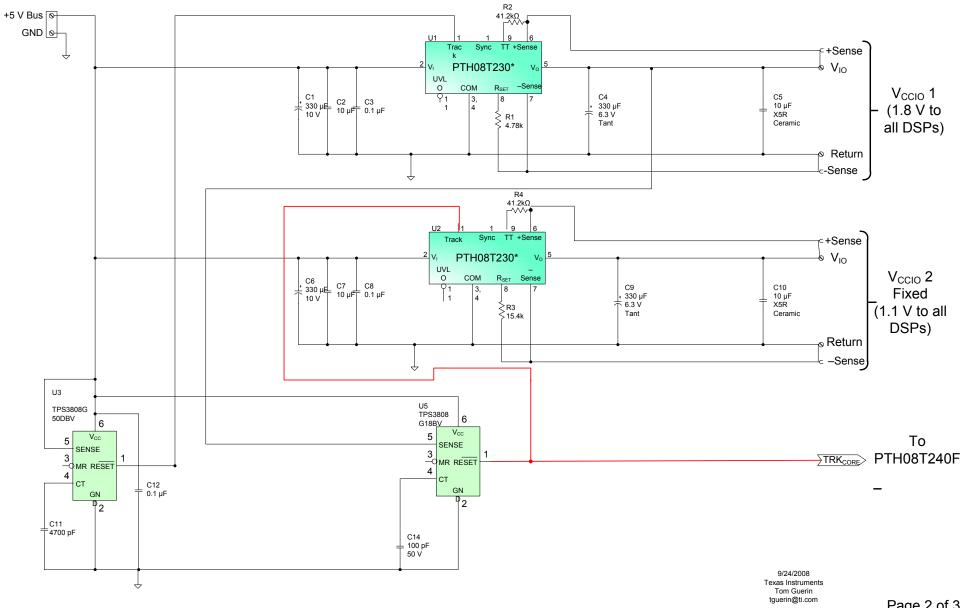
9/24/2008 Texas Instruments Tom Guerin tguerin@ti.com



Texas Instruments HPA 27715 Diehl Road Warrenville, IL 60555 Tel. 630/393-

6901 Fax 630/393-6530 4 xTMS320C6474 DSPs

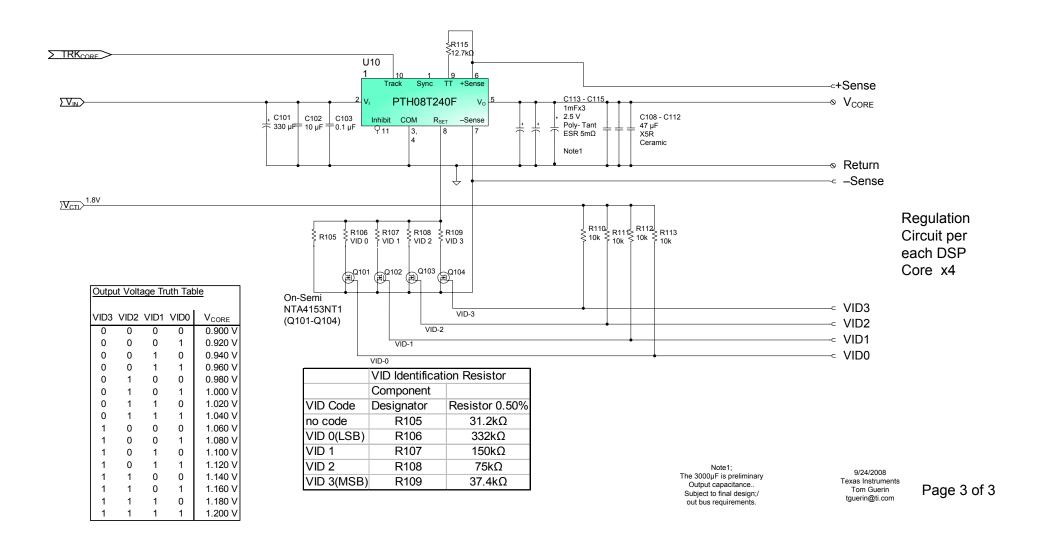
1.8V, 1.1V Fixed, Sequencing





Texas Instruments HPA 27715 Diehl Road Warrenville, IL 60555 Tel. 630/393-6901 Fax 630/393-6530

TMS320C6474 (1) DSP Scaled Core Expanded Design 0.9V~1.2V



TMS320C6474 DSP Reference Design bom

9/24/2008	3			
TMS320C6474" DSP				
Reference Design				
Designator	Material part number	vendor	alternate 1st vendor	2nd Vendor Material number
PTH08T230WAZ	PTH08T230WAZ	Texas Instruments		
PTH08T230WAZ	PTH08T230WAZ	Texas Instruments		
PTH08T240FAZ	PTH08T240FAZ	Texas Instruments		
TPS3808G50DBRG4	TPS3808G50	Texas Instruments		
TPS3808G18DBVRG4	TPS3808G18	Texas Instruments		
Q101, Q102, Q103, Q104	NTA4153NT1	On- Semi Semi Conductor		
C1, C6, C101,	T520 X337M010ASE025	Kemet	T520D227M010ATE025 x2	10TPE330MF
C4, C9	T520D337M006ATE015	Kemet		4TPE100MZB
C108-C112	Ceramic capacitors to 47µF	Murata	GRM32ER60J476M	C3225X5R0J476MT
C113-C115	T530X108M2R5ASE005 x3	Kemet	T530X158M003ATE008 X2	
C2, C3,C5, C7, C8,C10, C11,C12,C102, C103, C11, C12, C14	Ceramic capacitors to 10µF to 0.1µF	Murata. TDK		
R105-R109, R1, R3, R115, R110-R113(5% tolerance)	Resistors1/8W and 1% tolerance	Mutliple vendors		

TMS320C6474" DSP			Material liste	ed				
Reference Design								
				cost / 1K estimate	Qunatity	extended		
Designator	Description	Function	Location					
PTH08T230WAZ	4.5-14V Input voltage to 1.8V Output voltage Power Module 6A	VCCIO 2 1.8V	1.8V	\$10.80	1	\$10.80		
PTH08T230WAZ	4.5-14V Input voltage to 1.1V Output voltage Power Module 6A	VCCIO 1 1.1V	1.1V	\$7.90	1	\$7.90		
PTH08T240FAZ	4.5-14V Input voltage to Core voltage range 0.9V to 1.1V	Vcore Control Voltage (VID)	0.9V to 1.1V	\$7.90	1	\$7.90		
TPS3808G50DBRG4	Sequence control Supervisor 27ms delay 1.8V	SVS 5V VCCIO-1	5V SVS	\$0.70	1	\$0.70		
TPS3808G18DBVRG4	Sequence control Supervisor 27ms delay 1.8V	svs 1.8v VCCIO-2 AND Core	1.8V SVS	\$0.70	1	\$0.70		
	NTA4153NT1 On semi- FET for control circuitry			\$0.08	4	\$0.32		
Q101, Q102, Q103, Q104	330µF10V polytantalum polarized capacitor or 220uF x 2	Input capacitors	Input Bus 5V	\$1.00	6	\$6.00		
C1, C6, C101,	330µF≤ 4V polytantalum polarized capacitor	Output capacitor VCCIO 1, 2	Output bus	\$0.80	2	\$1.60		
	47μF cerawmic capacitors	Core Output Filter		\$0.22	3	\$0.66		
C108-C112	3000uF required	Core bus Output capacitors	Core Filter	\$2.85	2	\$5.70	10K PRICE	
C113-C115	Ceramic capacitors	Filters Noise		\$0.08	8	\$0.64		
C2, C3,C5, C7, C8,C10, C11,C12,C102, C103, C11, C12, C14	47μF ceramic capacitors	Core bus Voltage filters		\$0.06	14	\$0.84		
R105-R109, R1, R3, R115, R110-R113(5% tolerance)	resistors with 100ppm tolerance 1% to 5%	Voltage control locations 1% or less t	tolerance	\$0.02	12	\$0.24		
						\$44.00		

IMPORTANT NOTICE

Texas Instruments Incorporated and its subsidiaries (TI) reserve the right to make corrections, modifications, enhancements, improvements, and other changes to its products and services at any time and to discontinue any product or service without notice. Customers should obtain the latest relevant information before placing orders and should verify that such information is current and complete. All products are sold subject to TI's terms and conditions of sale supplied at the time of order acknowledgment.

TI warrants performance of its hardware products to the specifications applicable at the time of sale in accordance with TI's standard warranty. Testing and other quality control techniques are used to the extent TI deems necessary to support this warranty. Except where mandated by government requirements, testing of all parameters of each product is not necessarily performed.

TI assumes no liability for applications assistance or customer product design. Customers are responsible for their products and applications using TI components. To minimize the risks associated with customer products and applications, customers should provide adequate design and operating safeguards.

TI does not warrant or represent that any license, either express or implied, is granted under any TI patent right, copyright, mask work right, or other TI intellectual property right relating to any combination, machine, or process in which TI products or services are used. Information published by TI regarding third-party products or services does not constitute a license from TI to use such products or services or a warranty or endorsement thereof. Use of such information may require a license from a third party under the patents or other intellectual property of the third party, or a license from TI under the patents or other intellectual property of TI.

Reproduction of TI information in TI data books or data sheets is permissible only if reproduction is without alteration and is accompanied by all associated warranties, conditions, limitations, and notices. Reproduction of this information with alteration is an unfair and deceptive business practice. TI is not responsible or liable for such altered documentation. Information of third parties may be subject to additional restrictions

Resale of TI products or services with statements different from or beyond the parameters stated by TI for that product or service voids all express and any implied warranties for the associated TI product or service and is an unfair and deceptive business practice. TI is not responsible or liable for any such statements.

TI products are not authorized for use in safety-critical applications (such as life support) where a failure of the TI product would reasonably be expected to cause severe personal injury or death, unless officers of the parties have executed an agreement specifically governing such use. Buyers represent that they have all necessary expertise in the safety and regulatory ramifications of their applications, and acknowledge and agree that they are solely responsible for all legal, regulatory and safety-related requirements concerning their products and any use of TI products in such safety-critical applications, notwithstanding any applications-related information or support that may be provided by TI. Further, Buyers must fully indemnify TI and its representatives against any damages arising out of the use of TI products in such safety-critical applications.

TI products are neither designed nor intended for use in military/aerospace applications or environments unless the TI products are specifically designated by TI as military-grade or "enhanced plastic." Only products designated by TI as military-grade meet military specifications. Buyers acknowledge and agree that any such use of TI products which TI has not designated as military-grade is solely at the Buyer's risk, and that they are solely responsible for compliance with all legal and regulatory requirements in connection with such use.

TI products are neither designed nor intended for use in automotive applications or environments unless the specific TI products are designated by TI as compliant with ISO/TS 16949 requirements. Buyers acknowledge and agree that, if they use any non-designated products in automotive applications, TI will not be responsible for any failure to meet such requirements.

Following are URLs where you can obtain information on other Texas Instruments products and application solutions:

Products Amplifiers amplifier.ti.com Data Converters dataconverter.ti.com DSP dsp.ti.com Clocks and Timers www.ti.com/clocks Interface interface.ti.com Logic logic.ti.com Power Mgmt power.ti.com Microcontrollers microcontroller.ti.com www.ti-rfid.com RF/IF and ZigBee® Solutions www.ti.com/lprf

Applications	
Audio	www.ti.com/audio
Automotive	www.ti.com/automotive
Broadband	www.ti.com/broadband
Digital Control	www.ti.com/digitalcontrol
Medical	www.ti.com/medical
Military	www.ti.com/military
Optical Networking	www.ti.com/opticalnetwork
Security	www.ti.com/security
Telephony	www.ti.com/telephony
Video & Imaging	www.ti.com/video
Wireless	www.ti.com/wireless

Mailing Address: Texas Instruments, Post Office Box 655303, Dallas, Texas 75265 Copyright © 2008, Texas Instruments Incorporated