Fully integrated TPS6300x buck-boost converter extends Li-ion battery life

By Bill Johns (Email: w-johns2@ti.com) *HPA Portable Power Applications*

Introduction

For portable power applications to take advantage of the small size and high energy density of modern battery technology, they must operate efficiently over the full battery-discharge voltage range. This presents a design challenge for Li-ionpowered systems requiring a 3.3-V bus. While standard buck converters excel at efficiently converting a 4.2- to 3.0-V Li-ion battery to lower output voltages such as 1.8 V, and standard boost converters efficiently convert a Li-ion battery to higher output voltages such as 5 V, neither provides an optimal solution for generating the everpresent 3.3-V bus. Topologies such as the SEPIC and traditional buck-boost utilize the full battery capacity but suffer from drawbacks such as low efficiency, high cost, increased board area, and high part count. The TPS6300x, available in three configurations, can solve many of these problems. The TPS63000 has an adjustable output from 1.2 V to 5.5 V. The TPS63001 and TPS63002 outputs are fixed at 3.3 V and 5.0 V, respectively. All are available in the space-saving 10-pin QFN (DRC) package.

TPS63001

The Texas Instruments TPS63001 efficiently converts the Li-ion input to a 3.3-V bus with minimized part count, small board area, and reduced cost. It integrates both

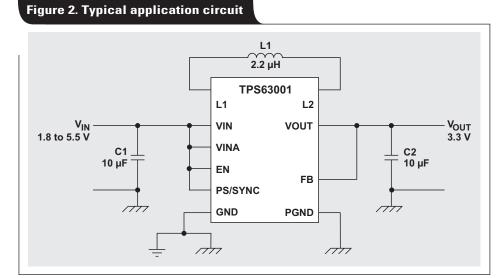
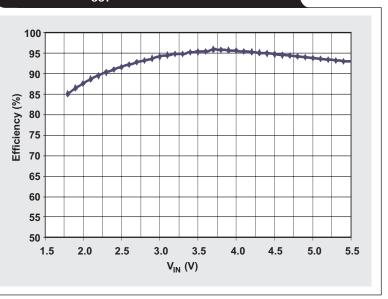


Figure 1. TPS63001 efficiency at 1.8 to 5.5 V with 320-mA load (V_{OUT} = 3.3 V)



buck and boost functions into a single 3×3 -mm QFN package, including switching FETs, compensation, and protection features. Only three external parts are required for operation: input and output capacitors and an inductor. The converter operates with a peak efficiency of 96% (see Figure 1). With a peak output current of 800 mA, it delivers

enough current to power most portable loads. A wide input voltage range of 1.8 to 5.5 V allows operation with many popular power sources such as dual- and triplecell alkaline and NiMH batteries as well as 3.3- and 5-V buses.

Figure 2 shows a typical 3.3-V supply that could be powered by a single Li-ion battery. A switching frequency of 1.5 MHz allows the use of a small 2.2- μ H inductor and small 0603-sized ceramic input and output capacitors. High efficiency combined with a low

external part count reduces the total solution size to only 6×6 mm (see Figure 3).

Advanced control topology maximizes efficiency

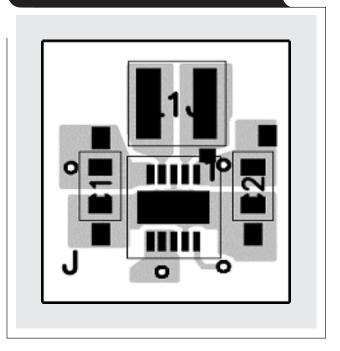
The TPS6300x is based on the standard H-bridge buckboost power stage shown in Figure 4. It contains both buck and boost switching-FETs configurations that are connected to a single inductor. Unlike a standard buckboost mode that continuously switches all four FETs simultaneously, the TPS6300x utilizes a proprietary modulator design that switches only two FETs at a time. This control scheme significantly reduces unnecessary switching losses. The TPS6300x also reduces power loss by operating in the more efficient buck or boost mode rather than the traditional buck-boost mode.

As the Li-ion battery discharges down to and below 3.3 V, a buck-boost converter must transition from buck mode to boost mode. Many buck-boost control schemes exhibit efficiency drops, power-supply jitter, or unstable output voltage at this transition point. The TPS6300x transitions seamlessly between buck and boost modes on a pulse-bypulse basis as necessary. This provides constant PWM switching over the buck and boost range with no overlap or dead time between the two modes.

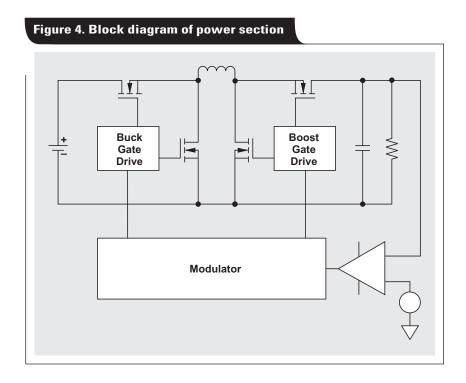
Additional features

The TPS6300x contains additional integrated features that enhance its usability in portable applications that have, for example, an extremely low quiescent current (less than $50 \ \mu$ A), a user-selectable power-save (PS) mode that maintains efficiency at light loads, or external synchronization to help minimize system noise.

Figure 3. Typical layout in a 6 x 6-mm area



Average-current-mode control topology provides fast transient response and low output ripple in both buck and boost modes. Output regulation tolerance is $\pm 1\%$ over the input and load ranges. Internal compensation is optimized for an external inductor of 2.2 to 4.7 µH with an output capacitor between 10 and 22 µF.



16

Short-circuit protection provides a foldback current limit that reduces the output current limit from its maximum value of 1.7 A to 800 mA when the output voltage falls by 3%.

This reduces power dissipation on the device during an output overload condition. When the overload has cleared, normal operation resumes. One advantage of this approach is the ability to charge large-output capacitors such as super capacitors.

PS-mode features maintain very high efficiency, even at light loads below 300 mA. In the PS mode, switching occurs only long enough to raise the output voltage slightly above the output-voltage set point. Switching then stops until the output voltage falls below the set point again. This "on then off" switching provides excellent efficiency at light loads.

Other applications

The TPS6300x also operates in a current-regulation mode to drive a white-light-emitting diode (WLED). This is accomplished by replacing the output voltage divider network with a resistor in the return path of the WLED. Since the typical forward voltage drop of a WLED is 4.2 to 3.5 V, powering it from a Li-ion cell presents a problem to most power-supply topologies because the supply is required to both buck and boost its output voltage. The TPS6300x's buck-boost functionality solves this problem and easily delivers 500 mA of current for a torch or flash application.

Conclusion

The TPS6300x is an ideal solution for converting a Li-ion battery to a 3.3-V bus. Its features such as high efficiency, small board area, low cost, and seamless transition from buck mode to boost mode make it an easy choice for the design engineer needing a high-performance design with quick turnaround.

Related Web sites

power.ti.com www.ti.com/sc/device/TPS63000

IMPORTANT NOTICE

Texas Instruments Incorporated and its subsidiaries (TI) reserve the right to make corrections, modifications, enhancements, improvements, and other changes to its products and services at any time and to discontinue any product or service without notice. Customers should obtain the latest relevant information before placing orders and should verify that such information is current and complete. All products are sold subject to TI's terms and conditions of sale supplied at the time of order acknowledgment.

TI warrants performance of its hardware products to the specifications applicable at the time of sale in accordance with TI's standard warranty. Testing and other quality control techniques are used to the extent TI deems necessary to support this warranty. Except where mandated by government requirements, testing of all parameters of each product is not necessarily performed.

TI assumes no liability for applications assistance or customer product design. Customers are responsible for their products and applications using TI components. To minimize the risks associated with customer products and applications, customers should provide adequate design and operating safeguards.

TI does not warrant or represent that any license, either express or implied, is granted under any TI patent right, copyright, mask work right, or other TI intellectual property right relating to any combination, machine, or process in which TI products or services are used. Information published by TI regarding third-party products or services does not constitute a license from TI to use such products or services or a warranty or endorsement thereof. Use of such information may require a license from a third party under the patents or other intellectual property of the third party, or a license from TI under the patents or other intellectual property of TI.

Reproduction of information in TI data books or data sheets is permissible only if reproduction is without alteration and is accompanied by all associated warranties, conditions, limitations, and notices. Reproduction of this information with alteration is an unfair and deceptive business practice. TI is not responsible or liable for such altered documentation.

Resale of TI products or services with statements different from or beyond the parameters stated by TI for that product or service voids all express and any implied warranties for the associated TI product or service and is an unfair and deceptive business practice. TI is not responsible or liable for any such statements.

Following are URLs where you can obtain information on other Texas Instruments products and application solutions:

Products

Amplifiers Data Converters DSP Interface Logic Power Management Microcontrollers

Applications

Audio Automotive Broadband Digital control Military Optical Networking Security Telephony Video & Imaging Wireless amplifier.ti.com dataconverter.ti.com dsp.ti.com interface.ti.com logic.ti.com power.ti.com microcontroller.ti.com

www.ti.com/audio www.ti.com/automotive www.ti.com/broadband www.ti.com/digitalcontrol www.ti.com/military www.ti.com/opticalnetwork www.ti.com/security www.ti.com/telephony www.ti.com/telephony www.ti.com/video www.ti.com/wireless

TI Worldwide Technical Support

Internet

TI Semiconductor Product Information Center Home Page support.ti.com

TI Semiconductor KnowledgeBase Home Page support.ti.com/sc/knowledgebase

Product Information Centers

Americas			
Phone	+1(972) 644-5580	Fax	+1(972) 927-6377
Internet/Email	support.ti.com/sc/pic/ame	ricas.htm	
Europe, Middle Ea	st, and Africa		
Phone			
Belgium (English)	+32 (0) 27 45 54 32	Netherlands (English)	
Finland (English) France	+358 (0) 9 25173948	Russia	+7 (4) 95 98 10 701
France Germany	+33 (0) 1 30 70 11 64 +49 (0) 8161 80 33 11	Spain Sweden (English)	+34 902 35 40 28 +46 (0) 8587 555 22
Israel (English)	180 949 0107	United Kingdom	+44 (0) 1604 66 33 99
Italy	800 79 11 37	onnea kingaoin	144 (0) 1004 00 00 00
Fax	+(49) (0) 8161 80 2045		
Internet	support.ti.com/sc/pic/euro	.htm	
Japan			
Fax			
International	+81-3-3344-5317	Domestic	0120-81-0036
Internet/Email			
International	support.ti.com/sc/pic/japar	n.htm	
Domestic	www.tij.co.jp/pic		
Asia			
Phone	000 0 0070000		
International Domestic	+886-2-23786800 Toll-Free Number		Toll-Free Number
Australia	1-800-999-084	Malaysia	1-800-80-3973
China	800-820-8682	New Zealand	0800-446-934
Hong Kong	800-96-5941	Philippines	1-800-765-7404
India	+91-80-41381665 (Toll)	Singapore	800-886-1028
Indonesia	001-803-8861-1006	Taiwan	0800-006800
Korea	080-551-2804	Thailand	001-800-886-0010
Fax	+886-2-2378-6808	Email	tiasia@ti.com
Internet	support.ti.com/sc/pic/asia.	htm	ti-china@ti.com

C062706

Safe Harbor Statement: This publication may contain forwardlooking statements that involve a number of risks and uncertainties. These "forward-looking statements" are intended to qualify for the safe harbor from liability established by the Private Securities Litigation Reform Act of 1995. These forwardlooking statements generally can be identified by phrases such as TI or its management "believes," "expects," "anticipates," "foresees," "forecasts," "estimates" or other words or phrases of similar import. Similarly, such statements herein that describe the company's products, business strategy, outlook, objectives, plans, intentions or goals also are forward-looking statements. All such forward-looking statements are subject to certain risks and uncertainties that could cause actual results to differ materially from those in forward-looking statements. Please refer to TI's most recent Form 10-K for more information on the risks and uncertainties that could materially affect future results of operations. We disclaim any intention or obligation to update any forward-looking statements as a result of developments occurring after the date of this publication.

Trademarks: All trademarks are the property of their respective owners.

Mailing Address: Texas Instruments Post Office Box 655303 Dallas, Texas 75265

© 2006 Texas Instruments Incorporated