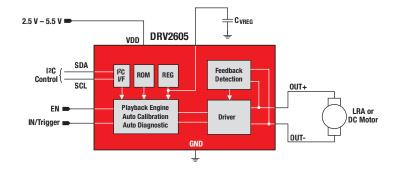
Evaluation Kit Contents

- DRV2605 LRA / ERM haptics driver with automatic overdrive and braking for ERM and LRAs
- Eccentric rotating mass motor (ERM)
- Linear resonant actuator (LRA)
- Programmable MSP430 with haptic effects
- Capacitive touch buttons
- Mini-USB cable



Design Resources and References



E2E Touch Forum

ti.com/touchforum

Available on ti.com/drv2605

- DRV2605 datasheet
- Complete DRV2605EVM-CT User's Guide
- · Schematics and layout
- EVM source code and binaries

Get more information on TI's solutions for touch-enabled applications at ti.com/touch

- Watch videos
- Compare products
- Find companion products
- Download software
- Order samples and EVMs

Important Notice: The products and services of Texas Instruments Incorporated and its subsidiaries described herein are sold subject to TI's standard terms and conditions of sale. Customers are advised to obtain the most current and complete information about TI products and services before placing orders. TI assumes no liability for applications assistance, customer's applications or product designs, software performance, or infringement of patents. The publication of information regarding any other company's products or services does not constitute TI's approval, warranty, or endorsement thereof.

The platform bar and E2E are trademarks of Texas Instruments. All other trademarks are the property of their respective owners.

© 2013 Texas Instruments Incorporated Printed in the U.S.A. Almaden Press, San Jose, CA



SZZB127

DRV2605EVM-CT

Quick-Start Guide





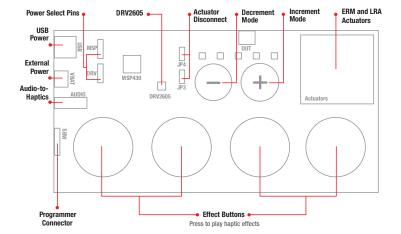






Getting Started

- 1. Verify jumpers MSP and DRV, next to the USB connector, are connected to the USB pin.
- Plug the board into an available USB power source (computer or wall charger) using the included USB cable.
- 3. Board will enter a power up sequence and the 5 V indicator will light up.
- 4. Use the large buttons to play effects and the "+" and "-" buttons to switch between modes. Each mode has a different set of effects.



Mode and Effects

Mode	Button	Description	Actuator	Waveform Location	Interface
Mode Off LEDs Off	B1	Click + Ramp Down	ERM	ROM	Internal Trigger (I ² C)
	B2	Ramp Up + Pulsing			
	В3	Click + Ramp Down	LRA		
	B4	Ramp Up + Pulsing			
Mode 4 LED M4 On	B1	SharpClick_100	ERM	ROM	Internal Trigger
	B2	StrongClick_60 + Release			Ext. Edge Trig.
	В3	SoftBump_100			Internal Trigger
	B4	DoubleClick_100			Ext. Level Trig.
Mode 3 LED M3 On	B1	SharpTick2_80	LRA	ROM	Internal Trigger
	B2	StrongClick_100 + Release			Ext. Edge Trig.
	В3	SoftBump_100			Internal Trigger
	B4	DoubleClick_100			Ext. Level Trig.
Mode 2 LED M2 On	B1	LRA Auto-Resonance ON	LRA	μController	RTP
	B2	LRA Auto-Resonance OFF			PWM
	В3	ERM Buzz Alert (Closed Loop)	FRM —		RTP
	B4	ERM Buzz Alert (Open Loop)	LINVI	ROM	Internal Trigger
Mode 1 LED M1 On	B1	Concentration Game - The board will display a pattern using the effect buttons. See how many times you can repeat the pattern as it increases by one effect each time.	ERM & LRA	ROM	Internal Trigger (I ² C)
	B2				
	В3				
	B4				
Mode 0 LED M0 On	B1	- Audio-to-Haptics Enable	ERM	External Analog	Audio-to- Haptics
	B2		LRA		
	В3	Exit A2H, Click, Return to A2H	ERM/ LRA	ROM	Internal Trigger (I ² C)
	B4	Exit A2H, Buzz, Return to A2H			

Features and Benefits



Waveform Library 123 haptic effects embedded, royalty free



Audio-to-Haptics Convert audio signals to haptic effects; automatic haptics for music, games, and movies

Smart Loop Architecture



Auto-Resonance Detection

Automatically track the resonant frequency of an LRA; maximize vibration strength and improve consistency across devices



Automatic Diagnostics Automatically detect the

Automatically detect the status of the actuator



Automatic Calibration

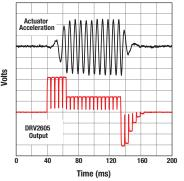
Automatically detect and configure the closed-loop feedback coefficients for every actuator



Closed Loop Feedback

Improve the response time of ERM and LRA actuators with automatic overdrive and braking

ERM Closed Loop Buzz



IMPORTANT NOTICE

Texas Instruments Incorporated and its subsidiaries (TI) reserve the right to make corrections, enhancements, improvements and other changes to its semiconductor products and services per JESD46, latest issue, and to discontinue any product or service per JESD48, latest issue. Buyers should obtain the latest relevant information before placing orders and should verify that such information is current and complete. All semiconductor products (also referred to herein as "components") are sold subject to TI's terms and conditions of sale supplied at the time of order acknowledgment.

TI warrants performance of its components to the specifications applicable at the time of sale, in accordance with the warranty in TI's terms and conditions of sale of semiconductor products. Testing and other quality control techniques are used to the extent TI deems necessary to support this warranty. Except where mandated by applicable law, testing of all parameters of each component is not necessarily performed.

TI assumes no liability for applications assistance or the design of Buyers' products. Buyers are responsible for their products and applications using TI components. To minimize the risks associated with Buyers' products and applications, Buyers should provide adequate design and operating safeguards.

TI does not warrant or represent that any license, either express or implied, is granted under any patent right, copyright, mask work right, or other intellectual property right relating to any combination, machine, or process in which TI components or services are used. Information published by TI regarding third-party products or services does not constitute a license to use such products or services or a warranty or endorsement thereof. Use of such information may require a license from a third party under the patents or other intellectual property of the third party, or a license from TI under the patents or other intellectual property of TI.

Reproduction of significant portions of TI information in TI data books or data sheets is permissible only if reproduction is without alteration and is accompanied by all associated warranties, conditions, limitations, and notices. TI is not responsible or liable for such altered documentation. Information of third parties may be subject to additional restrictions.

Resale of TI components or services with statements different from or beyond the parameters stated by TI for that component or service voids all express and any implied warranties for the associated TI component or service and is an unfair and deceptive business practice. TI is not responsible or liable for any such statements.

Buyer acknowledges and agrees that it is solely responsible for compliance with all legal, regulatory and safety-related requirements concerning its products, and any use of TI components in its applications, notwithstanding any applications-related information or support that may be provided by TI. Buyer represents and agrees that it has all the necessary expertise to create and implement safeguards which anticipate dangerous consequences of failures, monitor failures and their consequences, lessen the likelihood of failures that might cause harm and take appropriate remedial actions. Buyer will fully indemnify TI and its representatives against any damages arising out of the use of any TI components in safety-critical applications.

In some cases, TI components may be promoted specifically to facilitate safety-related applications. With such components, TI's goal is to help enable customers to design and create their own end-product solutions that meet applicable functional safety standards and requirements. Nonetheless, such components are subject to these terms.

No TI components are authorized for use in FDA Class III (or similar life-critical medical equipment) unless authorized officers of the parties have executed a special agreement specifically governing such use.

Only those TI components which TI has specifically designated as military grade or "enhanced plastic" are designed and intended for use in military/aerospace applications or environments. Buyer acknowledges and agrees that any military or aerospace use of TI components which have *not* been so designated is solely at the Buyer's risk, and that Buyer is solely responsible for compliance with all legal and regulatory requirements in connection with such use.

TI has specifically designated certain components as meeting ISO/TS16949 requirements, mainly for automotive use. In any case of use of non-designated products, TI will not be responsible for any failure to meet ISO/TS16949.

Products Applications

Audio www.ti.com/audio Automotive and Transportation www.ti.com/automotive Communications and Telecom **Amplifiers** amplifier.ti.com www.ti.com/communications **Data Converters** dataconverter.ti.com Computers and Peripherals www.ti.com/computers **DLP® Products** www.dlp.com Consumer Electronics www.ti.com/consumer-apps

DSP **Energy and Lighting** dsp.ti.com www.ti.com/energy Clocks and Timers www.ti.com/clocks Industrial www.ti.com/industrial Interface interface.ti.com Medical www.ti.com/medical logic.ti.com Logic Security www.ti.com/security

Power Mgmt power.ti.com Space, Avionics and Defense www.ti.com/space-avionics-defense

Microcontrollers microcontroller.ti.com Video and Imaging www.ti.com/video

RFID <u>www.ti-rfid.com</u>

OMAP Applications Processors www.ti.com/omap TI E2E Community e2e.ti.com

Wireless Connectivity <u>www.ti.com/wirelessconnectivity</u>