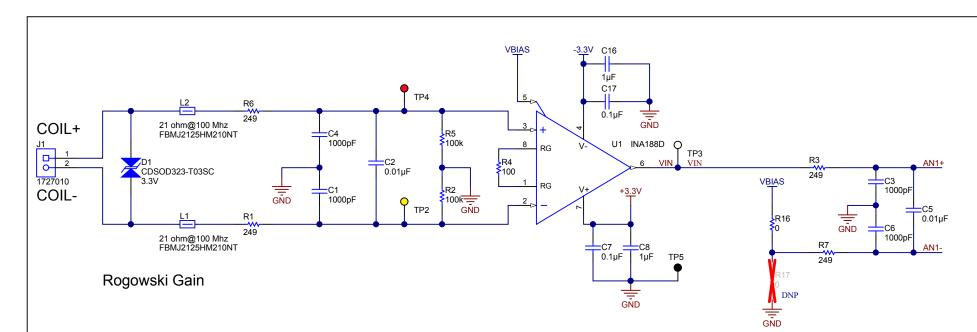
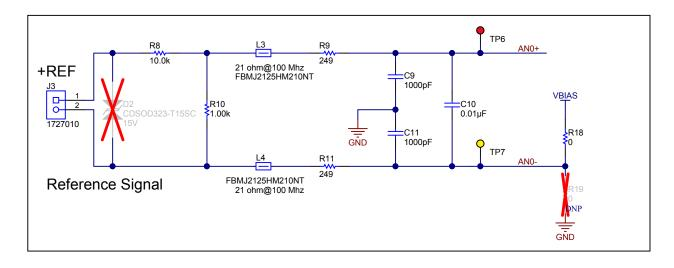
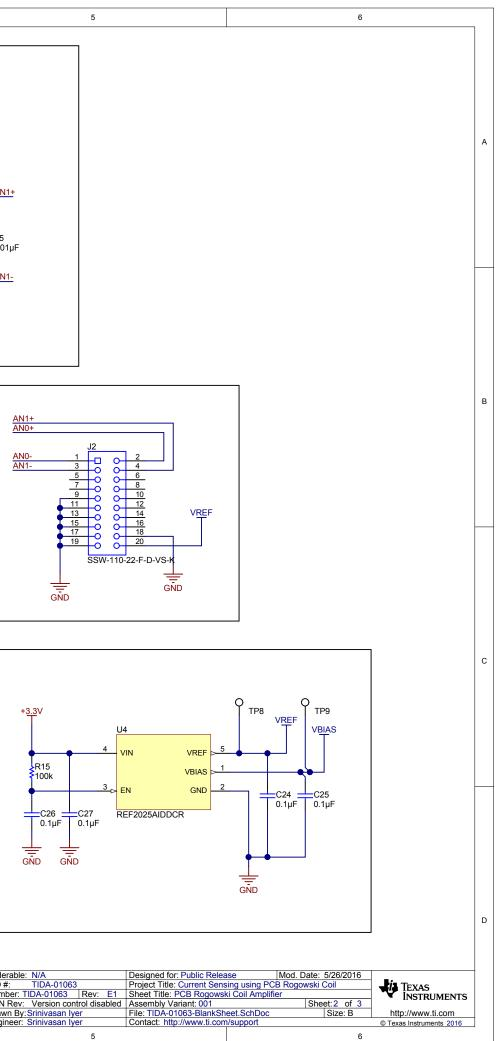


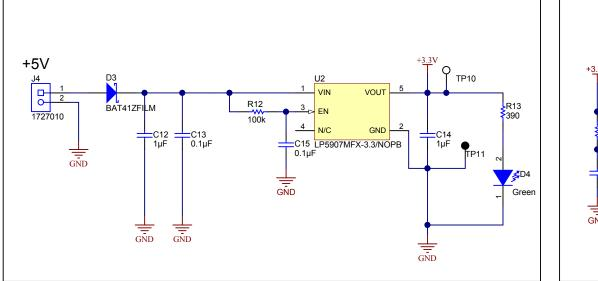
5			6	
		Revision Histo		
Rev ECN #	Approved Date	Approved by	Notes	
N/A N/A	N/A	N/A	N/A	A
				В
ration at in excel	nd RMS			с
3 Pro	signed for: Public R oject Title: Current S	Sensing Using PCB Rogow	ate: 5/28/2016 ski Coil	D
Rev: E1 Shu ntrol disabled Ass yer File yer Co 5	eet Title: Block Diag sembly Variant: 001 a: TIDA-01063-Cove ntact: http://www.ti.	gram	Sheet: 1 of 3 Size: B 6	/.ti.com

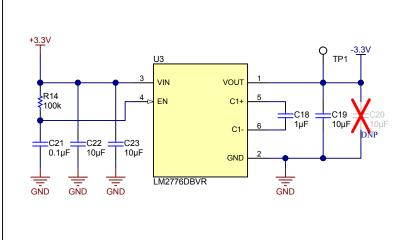


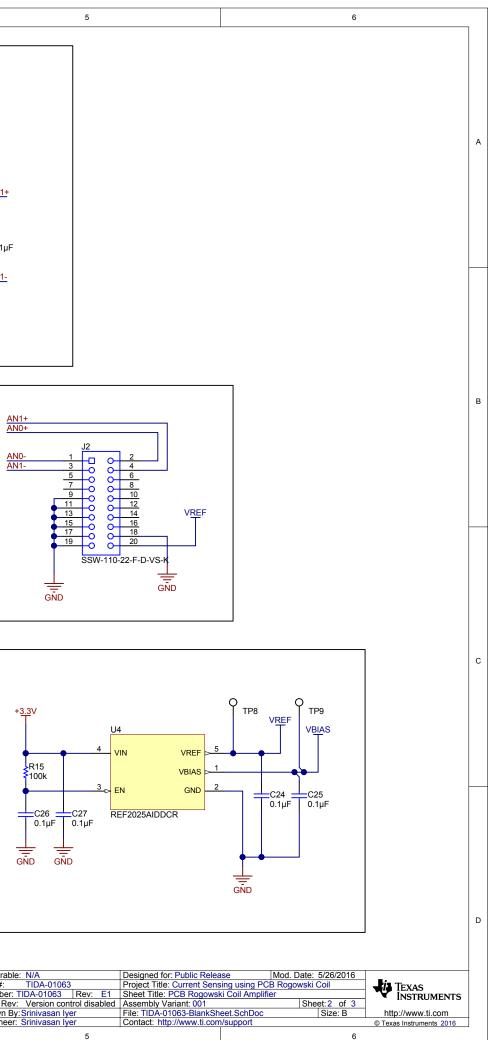












Orderable: N	√A
	TIDA-01063
Number: TID	A-01063
SVN Rev: \	
Drawn By: Sr	inivasan lye
Engineer: Sr	inivasan lye

Texas Instruments and/or its licensors do not warrant the accuracy or completeness of this specification or any information contained therein. Texas Instruments and/or its licensors do not warrant that this design will meet the specifications, will be suitable for your application or fit for any particular purpose, or will operate in an implementation. Texas Instruments and/or its licensors do not warrant that the design is production worthy. You should completely validate and test your design implementation to confirm the system functionality for your application.

1	2	3	4	



А

в

С

D





PCB Number: TIDA-01063 PCB Rev: E1

PCB LOGO Pb-Free Symbol PCB LOGO Texas Instruments

ZZ1
Assembly Note
These assemblies are ESD sensitive, ESD precautions shall be observed.

1

 ZZ2

 Assembly Note

 These assemblies must be clean and free from flux and all contaminants. Use of no clean flux is not acceptable.

ZZ3 Assembly Note These assemblies must comply with workmanship standards IPC-A-610 Class 2, unless otherwise specified.

			Orderable: N	N/A
			TID #: 1	TIDA-01063
			Number: TID	A-01063
Texas Instruments and/or its licensors	do not warrant the accuracy or completeness of this specification or any	information contained therein. Texas Instruments and/or its licensors do	not SVN Rev: \	Version cont
warrant that this design will meet the s	pecifications, will be suitable for your application or fit for any particular p	ourpose, or will operate in an implementation. Texas Instruments and/or it	ts Drawn By: Sr	rinivasan lye
licensors do not warrant that the desig	n is production worthy. You should completely validate and test your des	sign implementation to confirm the system functionality for your application	n. Engineer: Sr	rinivasan lye
2	3	4		
2	3	4		

5	

	Designed for: Public Relea	ase Mod. E	Date: 5/28/20	16	_
63	Project Title: Current Sensing using PCB Rogowski Coil				
Rev: E1	Sheet Title: PCB Hardwar	е			V INST
ontrol disabled	Assembly Variant: 001		Sheet: 3 of	3	11.01
lyer	File: TIDA-01063 Hardwa	re.SchDoc	Size: B		http://ww
lyer	Contact: http://www.ti.com	n/support			© Texas Instr
5				6	



D

IMPORTANT NOTICE FOR TI REFERENCE DESIGNS

Texas Instruments Incorporated ('TI') reference designs are solely intended to assist designers ("Designer(s)") who are developing systems that incorporate TI products. TI has not conducted any testing other than that specifically described in the published documentation for a particular reference design.

TI's provision of reference designs and any other technical, applications or design advice, quality characterization, reliability data or other information or services does not expand or otherwise alter TI's applicable published warranties or warranty disclaimers for TI products, and no additional obligations or liabilities arise from TI providing such reference designs or other items.

TI reserves the right to make corrections, enhancements, improvements and other changes to its reference designs and other items.

Designer understands and agrees that Designer remains responsible for using its independent analysis, evaluation and judgment in designing Designer's systems and products, and has full and exclusive responsibility to assure the safety of its products and compliance of its products (and of all TI products used in or for such Designer's products) with all applicable regulations, laws and other applicable requirements. Designer represents that, with respect to its applications, it has all the necessary expertise to create and implement safeguards that (1) anticipate dangerous consequences of failures, (2) monitor failures and their consequences, and (3) lessen the likelihood of failures that might cause harm and take appropriate actions. Designer agrees that prior to using or distributing any systems that include TI products, Designer will thoroughly test such systems and the functionality of such TI products as used in such systems. Designer may not use any TI products in life-critical medical equipment unless authorized officers of the parties have executed a special contract specifically governing such use. Life-critical medical equipment is medical equipment where failure of such equipment would cause serious bodily injury or death (e.g., life support, pacemakers, defibrillators, heart pumps, neurostimulators, and implantables). Such equivalent classifications outside the U.S.

Designers are authorized to use, copy and modify any individual TI reference design only in connection with the development of end products that include the TI product(s) identified in that reference design. HOWEVER, NO OTHER LICENSE, EXPRESS OR IMPLIED, BY ESTOPPEL OR OTHERWISE TO ANY OTHER TI INTELLECTUAL PROPERTY RIGHT, AND NO LICENSE TO ANY TECHNOLOGY OR INTELLECTUAL PROPERTY RIGHT OF TI OR ANY THIRD PARTY IS GRANTED HEREIN, including but not limited to any patent right, copyright, mask work right, or other intellectual property right relating to any combination, machine, or process in which TI products or services are used. Information published by TI regarding third-party products or services does not constitute a license to use such products or services, or a warranty or endorsement thereof. Use of the reference design or other items described above may require a license from a third party under the patents or other intellectual property of the third party, or a license from TI under the patents or other intellectual property of TI.

TI REFERENCE DESIGNS AND OTHER ITEMS DESCRIBED ABOVE ARE PROVIDED "AS IS" AND WITH ALL FAULTS. TI DISCLAIMS ALL OTHER WARRANTIES OR REPRESENTATIONS, EXPRESS OR IMPLIED, REGARDING THE REFERENCE DESIGNS OR USE OF THE REFERENCE DESIGNS, INCLUDING BUT NOT LIMITED TO ACCURACY OR COMPLETENESS, TITLE, ANY EPIDEMIC FAILURE WARRANTY AND ANY IMPLIED WARRANTIES OF MERCHANTABILITY, FITNESS FOR A PARTICULAR PURPOSE, AND NON-INFRINGEMENT OF ANY THIRD PARTY INTELLECTUAL PROPERTY RIGHTS.

TI SHALL NOT BE LIABLE FOR AND SHALL NOT DEFEND OR INDEMNIFY DESIGNERS AGAINST ANY CLAIM, INCLUDING BUT NOT LIMITED TO ANY INFRINGEMENT CLAIM THAT RELATES TO OR IS BASED ON ANY COMBINATION OF PRODUCTS AS DESCRIBED IN A TI REFERENCE DESIGN OR OTHERWISE. IN NO EVENT SHALL TI BE LIABLE FOR ANY ACTUAL, DIRECT, SPECIAL, COLLATERAL, INDIRECT, PUNITIVE, INCIDENTAL, CONSEQUENTIAL OR EXEMPLARY DAMAGES IN CONNECTION WITH OR ARISING OUT OF THE REFERENCE DESIGNS OR USE OF THE REFERENCE DESIGNS, AND REGARDLESS OF WHETHER TI HAS BEEN ADVISED OF THE POSSIBILITY OF SUCH DAMAGES.

TI's standard terms of sale for semiconductor products (<u>http://www.ti.com/sc/docs/stdterms.htm</u>) apply to the sale of packaged integrated circuit products. Additional terms may apply to the use or sale of other types of TI products and services.

Designer will fully indemnify TI and its representatives against any damages, costs, losses, and/or liabilities arising out of Designer's noncompliance with the terms and provisions of this Notice.

> Mailing Address: Texas Instruments, Post Office Box 655303, Dallas, Texas 75265 Copyright © 2016, Texas Instruments Incorporated