LMX2470

Delta Sigma PLLs Raise The Standard For Performance



Literature Number: SNAA094

\bigcirc

Delta Sigma PLLs Raise The Standard For Performance

Application Brief 125

Dean Banerjee & Paul Boyer

Introduction

The high performance, low power, and low cost requirements of today's mobile telephone handsets sometimes put designers between a rock and a hard place. System issues such as integration level, type of architecture, and critical system performance all affect key parameters such as linearity, error rates, power consumption, cost, and time-to-market. Meeting CDMA specifications adds additional requirements over other technology segments such as GSM by requiring much finer frequency resolution. This forces designers to use narrow loop bandwidths, which can compromise the system's ability to switch in fast timeframes. Faster switching times imply longer standby times, which means that the battery life is increased. Set frequency plans limit the options, which can be used to trade-off phase noise, spurs, and locktime in CDMA frequency synthesis design. PLL manufacturers often focus their design efforts on improving phase noise and reducing spurs. National Semiconductor and others have developed the delta sigma PLL as the next revolutionary product in the quest for the optimum frequency synthesizer.

Advantages Of Using A Delta Sigma PLL Over A Traditional Fractional N PLL

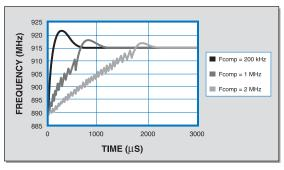
Traditional Fractional N PLLs tend to have high fractional spurs. There are several ways to compensate for these spurs, but these techniques are analog and can vary over the wafer process. Analog compensation can also add significantly to the phase noise. Delta sigma modulation can be used to compensate for the fractional spurs, and is based on digital algorithms. The basic concept is that the energy of the fractional spurs at lower frequencies is pushed out to higher frequencies by modulating the N counter. Higher order modulators push this energy out to higher frequencies. However in practice, they also cause fractional spurs at a sub-multiple (1/2 or 1/4) of where traditional fractional spurs would be if there were not sufficient filtering.

The result of delta sigma modulation is a highly accurate frequency synthesizer with excellent phase noise, low in-band spurs, and very fast switching speeds. Delta sigma PLLs allow one to raise the comparison frequency to very high values for excellent phase noise. Unfortunately, a consequence of high comparison frequencies is a phenomenon referred to as cycle slipping.

Impact Of Cycle Slipping On Lock Times

Cycle slipping occurs when a large frequency error is presented to the phase detector and the loop bandwidth is not sufficient to correct for it in a fast timeframe. The phase detector then causes a temporary correction in the opposite direction than it should. The result of this cycle slip is extra time required for the phase detector to lock to the correct frequency. The net impact of cycle slipping is that it increases lock time. Cycle slipping occurs generally in situations where the comparison frequency is very high relative to the loop bandwidth. In general, if the comparison frequency exceeds about 100 times the loop bandwidth, cycle slipping begins to emerge as a problem.

Figure 1 shows this cycle slip phenomenon simulated for a PLL using the same loop filter. The product of comparison frequency times charge pump gain was held constant in order to keep all the loop dynamics exactly the same. Note that the rise-time and lock-time are severely degraded at higher comparison frequencies due to cycle slipping. This simulation was based on a 2 kHz loop bandwidth.



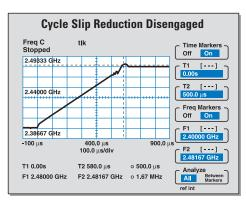


Fastlock Schemes vs. Cycle Slip Reduction

The concept of fastlock involves increasing the loop bandwidth initially, and then returning to a narrow loop bandwidth when the PLL is sufficiently close in frequency. Because this increases the loop bandwidth during frequency acquisition, it does help fight cycle slipping. However, fastlock schemes tend to be optimized for a second order loop filter and often require additional components to be switched in. Delta sigma PLLs tend to run at high frequencies and require higher than 2nd order filters in order to filter out all the high frequency noise generated by the delta sigma modulator. Furthermore, all fastlock schemes produce a disengagement glitch. The magnitude of this glitch tends to be worse at higher comparison frequencies.



Although fastlock techniques do help with reducing cycle slipping, cycle slip reduction circuitry can be optimized for any order of loop filter, and fights cycle slipping more aggressively. National Semiconductor has implemented a patented routine that involves switching the comparison frequency and charge pump gain in such a way that cycle slipping is reduced dramatically.



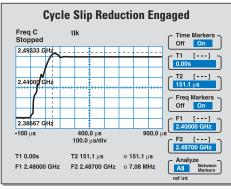


Figure 2

Delta Sigma Technology vs. Higher Power Consumption

National Semiconductor 2900 Semiconductor Dr. PO Box 58090 Santa Clara, CA 95052 1-800-272-9959

Visit our Web site at: www.national.com

For more information, send email to: new.feedback@nsc.com

Some delta sigma PLLs seem to draw a high amount of current to achieve low phase noise. This forces system designers to decide between low phase noise and long battery life. Is a delta sigma PLL worth the power drain? Delta sigma technology doesn't imply any more power drain than a conventional Fractional N PLL. Take the case of National Semiconductor's LMX2470. For

case of National Semiconductor's LMX2470. For some of the best phase noise in the industry, the LMX2470 only draws 5 mA at 2.5 V_{cc} , clearly setting the standard for current and performance.

Delta Sigma PLLs With Enhanced Features

Fastlock can be a useful method for achieving a faster locktime. However, additional programming is required which disengages the fastlock scheme as the PLL reaches frequency lock. This additional programming adds unnecessary overhead to the already complex DSP programming and can involve significant development time. Time out counters present in National Semiconductor's PLLs, including the LMX2470 delta sigma PLL, alleviate this double burden. Only one programming word is required to engage and disengage the fastlock and/or cycle slip reduction scheme. Programming is fast and simple.

A programmable delta sigma modulator is an enhanced feature only available in advanced delta sigma PLLs. This allows the designer the utmost in flexibility to optimize for the fastest locktime, lowest spurs, and lowest phase noise. Only National Semiconductor's LMX2470 has the ability to program the modulator order.

Summary

It is clear that delta sigma PLLs can advance frequency synthesis to higher levels of performance. However, not all delta sigma PLLs are created alike. Designers must look for delta sigma solutions like National Semiconductor's LMX2470 which have low phase noise, low spurs, fast locktimes, and address issues like low power consumption, fastlock timeout counters, and cycle slip reduction.

References:

Banerjee, Dean PLL Performance, Simulation, and Design, 2nd edition, Dean Banerjee Publications, 2001

T.E. Stichelbout

System Simulation of a Fractional PLL with Matlab, Division of Delta Signal Processing, Aalborg University, 1999

Additional Information

www.national.com

Visit <u>The National Edge</u>, our online technical journal for an archive of Application Briefs and other interesting information. edge.national.com



IMPORTANT NOTICE

Texas Instruments Incorporated and its subsidiaries (TI) reserve the right to make corrections, modifications, enhancements, improvements, and other changes to its products and services at any time and to discontinue any product or service without notice. Customers should obtain the latest relevant information before placing orders and should verify that such information is current and complete. All products are sold subject to TI's terms and conditions of sale supplied at the time of order acknowledgment.

TI warrants performance of its hardware products to the specifications applicable at the time of sale in accordance with TI's standard warranty. Testing and other quality control techniques are used to the extent TI deems necessary to support this warranty. Except where mandated by government requirements, testing of all parameters of each product is not necessarily performed.

TI assumes no liability for applications assistance or customer product design. Customers are responsible for their products and applications using TI components. To minimize the risks associated with customer products and applications, customers should provide adequate design and operating safeguards.

TI does not warrant or represent that any license, either express or implied, is granted under any TI patent right, copyright, mask work right, or other TI intellectual property right relating to any combination, machine, or process in which TI products or services are used. Information published by TI regarding third-party products or services does not constitute a license from TI to use such products or services or a warranty or endorsement thereof. Use of such information may require a license from a third party under the patents or other intellectual property of the third party, or a license from TI under the patents or other intellectual property of TI.

Reproduction of TI information in TI data books or data sheets is permissible only if reproduction is without alteration and is accompanied by all associated warranties, conditions, limitations, and notices. Reproduction of this information with alteration is an unfair and deceptive business practice. TI is not responsible or liable for such altered documentation. Information of third parties may be subject to additional restrictions.

Resale of TI products or services with statements different from or beyond the parameters stated by TI for that product or service voids all express and any implied warranties for the associated TI product or service and is an unfair and deceptive business practice. TI is not responsible or liable for any such statements.

TI products are not authorized for use in safety-critical applications (such as life support) where a failure of the TI product would reasonably be expected to cause severe personal injury or death, unless officers of the parties have executed an agreement specifically governing such use. Buyers represent that they have all necessary expertise in the safety and regulatory ramifications of their applications, and acknowledge and agree that they are solely responsible for all legal, regulatory and safety-related requirements concerning their products and any use of TI products in such safety-critical applications, notwithstanding any applications-related information or support that may be provided by TI. Further, Buyers must fully indemnify TI and its representatives against any damages arising out of the use of TI products in such safety-critical applications.

TI products are neither designed nor intended for use in military/aerospace applications or environments unless the TI products are specifically designated by TI as military-grade or "enhanced plastic." Only products designated by TI as military-grade meet military specifications. Buyers acknowledge and agree that any such use of TI products which TI has not designated as military-grade is solely at the Buyer's risk, and that they are solely responsible for compliance with all legal and regulatory requirements in connection with such use.

TI products are neither designed nor intended for use in automotive applications or environments unless the specific TI products are designated by TI as compliant with ISO/TS 16949 requirements. Buyers acknowledge and agree that, if they use any non-designated products in automotive applications, TI will not be responsible for any failure to meet such requirements.

Following are URLs where you can obtain information on other Texas Instruments products and application solutions:

Products		Applications	
Audio	www.ti.com/audio	Communications and Telecom	www.ti.com/communications
Amplifiers	amplifier.ti.com	Computers and Peripherals	www.ti.com/computers
Data Converters	dataconverter.ti.com	Consumer Electronics	www.ti.com/consumer-apps
DLP® Products	www.dlp.com	Energy and Lighting	www.ti.com/energy
DSP	dsp.ti.com	Industrial	www.ti.com/industrial
Clocks and Timers	www.ti.com/clocks	Medical	www.ti.com/medical
Interface	interface.ti.com	Security	www.ti.com/security
Logic	logic.ti.com	Space, Avionics and Defense	www.ti.com/space-avionics-defense
Power Mgmt	power.ti.com	Transportation and Automotive	www.ti.com/automotive
Microcontrollers	microcontroller.ti.com	Video and Imaging	www.ti.com/video
RFID	www.ti-rfid.com		
OMAP Mobile Processors	www.ti.com/omap		
Wireless Connectivity	www.ti.com/wirelessconnectivity		
		u Hama Dawa	a O a Al a a m

TI E2E Community Home Page

e2e.ti.com

Mailing Address: Texas Instruments, Post Office Box 655303, Dallas, Texas 75265 Copyright © 2011, Texas Instruments Incorporated