
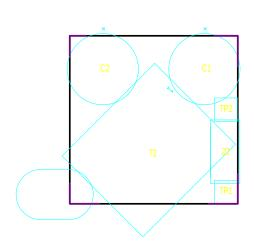


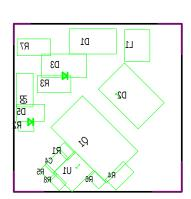
TEXAS INSTRUMENTS			Copper Layer Name		Silkscreen		S Mask		P Mask		Assembly		Fab Drawing	
TEAAST	TEXAS INSTITUTENTS			Bot	Top	Bot	Тор	Bot	Top	Bot	Top	Bot	T ab Diawing	
Board No. PMP82	286_PRI	Rev. C	L1											
Date: {Start Date} Filename: PMP8286_PRI_REVC.PCB Engineer: B.KING			Р	CB Dsgnr: B.KING	Modified Date: {Modification Date}							Software	PADs v9.3	



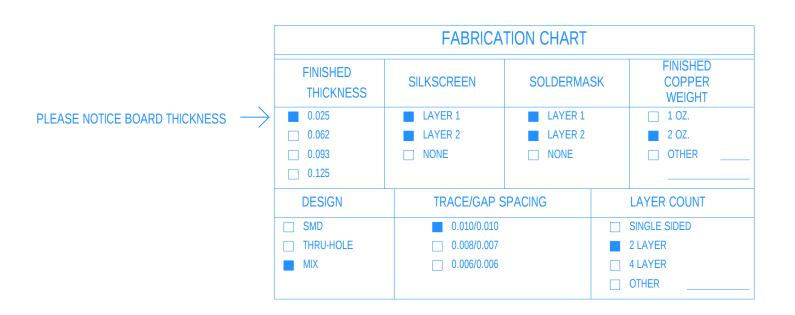
TEXAS INSTRUMENTS			Copper Layer Name		Silkscreen		S Mask		P Mask		Assembly		Fab Drawing	
TEAAST	TEXAS INSTITUTION			Bot	Top	Bot	Top	Bot	Top	Bot	Top	Bot	T ab Diawing	
Board No. PMP82	286_PRI	Rev. C		L2										
Date: {Start Date} Filename: PMP8286_PRI_REVC.PCB Engineer: B.KING			PCB	Dsgnr: B.KING	Modified Date: {Modification Date}							Software	PADs v9.3	



TEXAS INSTRUME	Copper Layer Name		Silkscreen		S Mask		P Mask		Assembly		Fab Drawing	
TEXAS INSTROME	TEARS INSTRUMENTS			Top	Bot	Top	Bot	Top	Bot	Top	Bot	T ab Diawing
Board No. PMP8286_PRI	Rev. C	L1								TA		
Date: {Start Date} Filename: PMP8286_PRI_REVC.PCB Engineer: B.KING		G PC	B Dsgnr: B.KING	Modified Date: {Modification Date}							Software	PADs v9.3



TEXAS INSTRUMENTS			Copper Layer Name		Silkscreen S		SIV	S Mask		P Mask		embly	Fab Drawing	
TEXAS INSTR	TEXAS INSTROMENTS			Bot	Top	Bot	Top	Bot	Top	Bot	Top	Bot	T ab blawing	
Board No. PMP8286_PRI		Rev.		L2								ВА		
Date: {Start Date} Filename: PMP8286_PRI_REVC.PCB Engineer: B.KING		PC	B Dsgnr: B.KING	fied Date: {Modification Date}						Software	PADs v9.3			



NOTES: UNLESS OTHERWISE SPECIFIED

ALL MATERIALS, INCLUDING BUT NOT LIMITED TO BASE LAMINATE, BONDING MATERIALS 1. MATERIAL:

AND SOLDERMASK COATINGS FORMING THE FINISHED PRINTED CIRCUIT BOARD SHALL MEET UL-796 REQUIREMENTS AND BE ROHS COMPLIANT AND HAVE A FLAMMABILITY OF UL94V-0.

PLASTIC SHEET, LAMINATED METAL CLAD, ONE OR TWO SIDES, BASE MATERIAL NEMA TYPE FR-4 OR

2. BASE LAMINATE:

EQUIVALENT, W/Tg =140 Deg C OR HIGHER. MINIMUM DECOMPOSITION TEMP (Td) OF 320 Deg c. GLASS EPOXY RESIN, COPPER-CLAD IN ACCORDANCE WITH 2 LAYER STACK-UP,

COMPLIANT WITH LEAD FREE PROCESS.

3. SOLDERMASK:

SOLDERMASK OVER BARE COPPER (SMOBC) USING LIQUID PHOTO-IMAGEABLE SOLDERMASK IN ACCORDANCE WITH IPC-SM-840. COLOR: GREEN. MINOR SOLDERMASK ADJUSTMENTS TO FACILITATE PCB FAB AND OR ASSEMBLY IS ALLOWED PROVIDED NO DEFECTS ARE CREATED TO FINAL ASSEMBLY

4. TOLERANCES: UNLESS OTHERWISE SPECIFIED PCB TOLERANCES

SHALL BE +/- .005 INCHES, HOLE DIAMETERS SHALL BE +/- .003 INCHES.

5. PLATING: HOLES REQUIRING PLATING, SEE HOLE CHART, TO HAVE 1 OZ. (0.0014) MIN. THK MIN.

THICK COPPER.

PLATE WITH ROHS COMPLIANT, IMMERSION SILVER PREFERRED, IMMERSION TIN OR Sn/Ag/Cu, WITH RMA FLUX, 0.0003" to .0005" THICK ALL EXPOSED AREAS 6. FINISH:

AS COATED, NO ACTIVE FLUXES ARE ACCEPTABLE.

7. LEGEND: IF REQUIRED, SILKSCREEN LEGEND(S) WITH WHITE NON-CONDUCTIVE EPOXY INK.

BOARD MUST BEAR VENDOR'S IDENTIFICATION CODE (ETCH OR WHITE NON-CONDUCTIVE INK). 8. MARKINGS:

9. WORKMANSHIP: BOARD IS TO BE MANUFACTURED PER IPC-A-600 CLASS 2 REQUIREMENTS OR BETTER.

10. DOCUMENTATION: PCB VENDOR IS REQUIRED TO RETURN ANY AND ALL DOCUMENTS SUPPLIED OR ULTIMATELY PURCHASED BY TEXAS

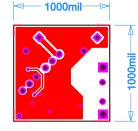
INSTRUMENTS UPON COMPLETION OF PURCHASE ORDER.

HOLE DIAMETERS SHOWN ARE FINISHED SIZES AFTER PLATING UNLESS OTHERWISE NOTED. 11. DRILL SIZES:

12. PANEL BORDER: ANY METAL IN BORDER AREA INCLUDING PART NUMBER, DATECODE AND/OR REVISION LETTERS

MUST BE COVERED WITH SOLDERMASK.

13. PROCESS CHANGES: NO DIMENSIONAL, MATERIAL, OR PROCESS CHANGES ARE ALLOWED WITHOUT PRIOR EXPLICIT WRITTEN PERMISSION FROM TEXAS INSTRUMENTS.



	TEXAS INSTRUMENTS		Copper L	Silkscreen		S Mask		P Mask		Assembly		Fab Drawir	
	TEAAS INSTITUTIENT	Тор	Bot	Тор	Bot	Тор	Bot	Тор	Bot	Тор	Bot	rab Diawi	
	Board No. PMP8286_PRI	C C	L1										FB
- 1	Para Para Para Para Para Para Para Para	Fortune.	20	0.0	111.0	Contract Contract						0.0	

IMPORTANT NOTICE

Texas Instruments Incorporated and its subsidiaries (TI) reserve the right to make corrections, enhancements, improvements and other changes to its semiconductor products and services per JESD46C and to discontinue any product or service per JESD48B. Buyers should obtain the latest relevant information before placing orders and should verify that such information is current and complete. All semiconductor products (also referred to herein as "components") are sold subject to TI's terms and conditions of sale supplied at the time of order acknowledgment.

TI warrants performance of its components to the specifications applicable at the time of sale, in accordance with the warranty in TI's terms and conditions of sale of semiconductor products. Testing and other quality control techniques are used to the extent TI deems necessary to support this warranty. Except where mandated by applicable law, testing of all parameters of each component is not necessarily performed.

TI assumes no liability for applications assistance or the design of Buyers' products. Buyers are responsible for their products and applications using TI components. To minimize the risks associated with Buyers' products and applications, Buyers should provide adequate design and operating safeguards.

TI does not warrant or represent that any license, either express or implied, is granted under any patent right, copyright, mask work right, or other intellectual property right relating to any combination, machine, or process in which TI components or services are used. Information published by TI regarding third-party products or services does not constitute a license to use such products or services or a warranty or endorsement thereof. Use of such information may require a license from a third party under the patents or other intellectual property of the third party, or a license from TI under the patents or other intellectual property of TI.

Reproduction of significant portions of TI information in TI data books or data sheets is permissible only if reproduction is without alteration and is accompanied by all associated warranties, conditions, limitations, and notices. TI is not responsible or liable for such altered documentation. Information of third parties may be subject to additional restrictions.

Resale of TI components or services with statements different from or beyond the parameters stated by TI for that component or service voids all express and any implied warranties for the associated TI component or service and is an unfair and deceptive business practice. TI is not responsible or liable for any such statements.

Buyer acknowledges and agrees that it is solely responsible for compliance with all legal, regulatory and safety-related requirements concerning its products, and any use of TI components in its applications, notwithstanding any applications-related information or support that may be provided by TI. Buyer represents and agrees that it has all the necessary expertise to create and implement safeguards which anticipate dangerous consequences of failures, monitor failures and their consequences, lessen the likelihood of failures that might cause harm and take appropriate remedial actions. Buyer will fully indemnify TI and its representatives against any damages arising out of the use of any TI components in safety-critical applications.

In some cases, TI components may be promoted specifically to facilitate safety-related applications. With such components, TI's goal is to help enable customers to design and create their own end-product solutions that meet applicable functional safety standards and requirements. Nonetheless, such components are subject to these terms.

No TI components are authorized for use in FDA Class III (or similar life-critical medical equipment) unless authorized officers of the parties have executed a special agreement specifically governing such use.

Only those TI components which TI has specifically designated as military grade or "enhanced plastic" are designed and intended for use in military/aerospace applications or environments. Buyer acknowledges and agrees that any military or aerospace use of TI components which have *not* been so designated is solely at the Buyer's risk, and that Buyer is solely responsible for compliance with all legal and regulatory requirements in connection with such use.

TI has specifically designated certain components which meet ISO/TS16949 requirements, mainly for automotive use. Components which have not been so designated are neither designed nor intended for automotive use; and TI will not be responsible for any failure of such components to meet such requirements.

At	polication

Audio www.ti.com/audio **Amplifiers** amplifier.ti.com **Data Converters** dataconverter.ti.com **DLP® Products** www.dlp.com DSP dsp.ti.com Clocks and Timers www.ti.com/clocks Interface interface.ti.com Logic logic.ti.com Power Mgmt power.ti.com Microcontrollers microcontroller.ti.com

Products

RFID www.ti-rfid.com

OMAP Mobile Processors

Wireless Connectivity www.ti.com/wirelessconnectivity

www.ti.com/omap

Automotive and Transportation

Communications and Telecom

Computers and Peripherals

Consumer Electronics

Energy and Lighting

Industrial

Medical

Security

www.ti.com/automotive
www.ti.com/communications
www.ti.com/computers
www.ti.com/consumer-apps
www.ti.com/energy
www.ti.com/industrial
www.ti.com/medical
www.ti.com/medical
www.ti.com/security

Space, Avionics and Defense

Video and Imaging

www.ti.com/space-avionics-defense

www.ti.com/video

e2e.ti.com

Mailing Address: Texas Instruments, Post Office Box 655303, Dallas, Texas 75265 Copyright © 2012, Texas Instruments Incorporated

TI E2E Community