




	BOARD NAME: TIDA-01238 CAN SELECTABLE TERMINATION	BOARD REV: A	KSID: 17364	JOB NUMBER: 130643
	ALL ARTWORK LAYERS VIEWED FROM TOP	LAYER DESCRIPT XLXXXXXEXXXXXX	TON: XX-XXXXXXXXXXXXXXXXXXXXXXXXXXXXXXXXXX	



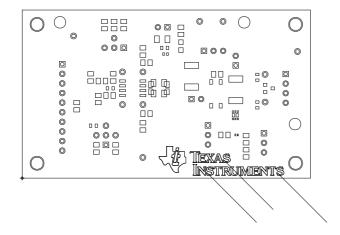
	BOARD NAME: TIDA-01238 CAN SELECTABLE TERMINATION	BOARD REV: A	KSID: 17364	JOB NUMBER: 130643
	ALL ARTWORK LAYERS VIEWED FROM TOP	LAYER DESCRIPTION: XLXXXXXEXXXXXXXXXXXXXXXXXXXXXXXXXXXXXX		



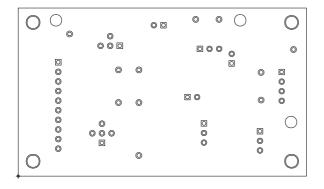
	BOARD NAME: TIDA-01238 CAN SELECTABLE TERMINATION	BOARD REV: A	KSID: 17364	JOB NUMBER: 130643
	ALL ARTWORK LAYERS VIEWED FROM TOP	LAYER DESCRIPTION: XXXXXXXXXXXXXXXXXXXXXXXXXXXXXXXXXXXX		



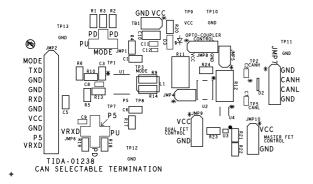
	BOARD NAME: TIDA-01238 CAN SELECTABLE TERMINATION	BOARD REV: A	KSID: 17364	JOB NUMBER: 130643
	ALL ARTWORK LAYERS VIEWED FROM TOP	TOP LAYER DESCRIPTION: XXXXXXXXXXXXXXXXXXXXXXXXXXXXXXXXXXXX		



	BOARD NAME: TIDA-01238 CAN SELECTABLE TERMINATION	BOARD REV: A	KSID: 17364	JOB NUMBER: 130643
	ALL ARTWORK LAYERS VIEWED FROM TOP	LAYER DESCRIPT XSXXXXXXXXXXXXXXXXXXXXXXXXXXXXXXXXXXX	ION: AXSXXX XTXXXXX X X X X	



	BOARD NAME: TIDA-01238 CAN SELECTABLE TERMINATION	BOARD REV: A	KSID: 17364	JOB NUMBER: 130643
	ALL ARTWORK LAYERS VIEWED FROM TOP	TOP LAYER DESCRIPTION: XSXXLXXERXMAXXXXXXXXXXXXXXXXXXXXXXXXXXXXXXXXX		



	BOARD NAME: TIDA-01238 CAN SELECTABLE TERMINATION	BOARD REV: A	KSID: 17364	JOB NUMBER: 130643
	ALL ARTWORK LAYERS VIEWED FROM TOP	LAYER DESCRIPTION: XXXXXXXXXXXXXXXXXXXXXXXXXXXXXXXXXXXX		

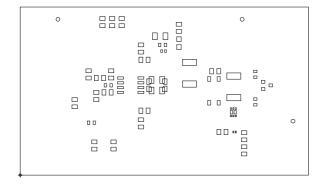
ART FILM - SILK\_BOT





FOR EVALUATION ONLY: NOT FCC APPROVED FOR RESALE

	<b>BOARD NAME:</b> TIDA-01238 CAN SELECTABLE TERMINATION	BOARD REV: A	KSID: 17364	JOB NUMBER: 130643
	ALL ARTWORK LAYERS VIEWED FROM TOP	LAYER DESCRIPT	ION: EXEMIX XEXOXIXIXOXMAX X	



	BOARD NAME: TIDA-01238 CAN SELECTABLE TERMINATION	BOARD REV: A	KSID: 17364	JOB NUMBER: 130643
	ALL ARTWORK LAYERS VIEWED FROM TOP	LAYER DESCRIPT XPXAXSXTXEXMAX	ION: SXXX XTXXPX X X X X X	

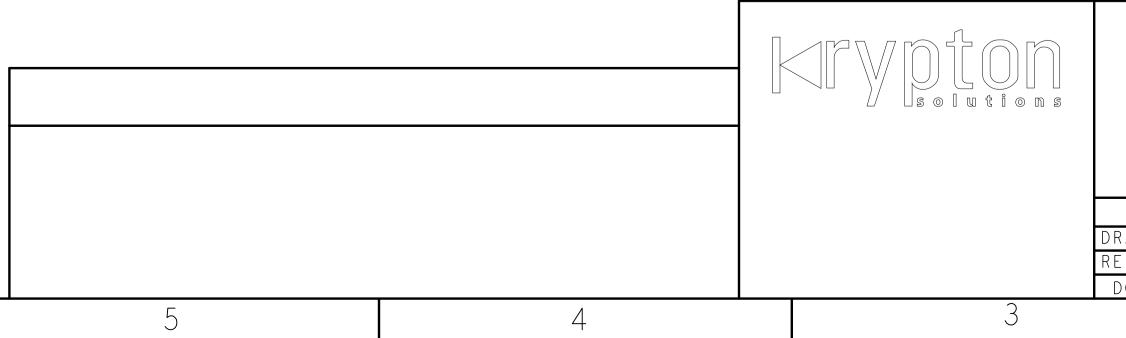
ART FILM - PMASK\_BOT



	BOARD NAME: TIDA-01238 CAN SELECTABLE TERMINATION	BOARD REV: A	KSID: 17364	JOB NUMBER: 130643
	ALL ARTWORK LAYERS VIEWED FROM TOP	LAYER DESCRIPT XPXAXSXTXEXMAA	ION: SXXXXBXXXXXXXXXXXXXXXXXXXXXXXXXXXXXXXX	

	8	 7	6
D			
С			
В			
A			

5	4	3

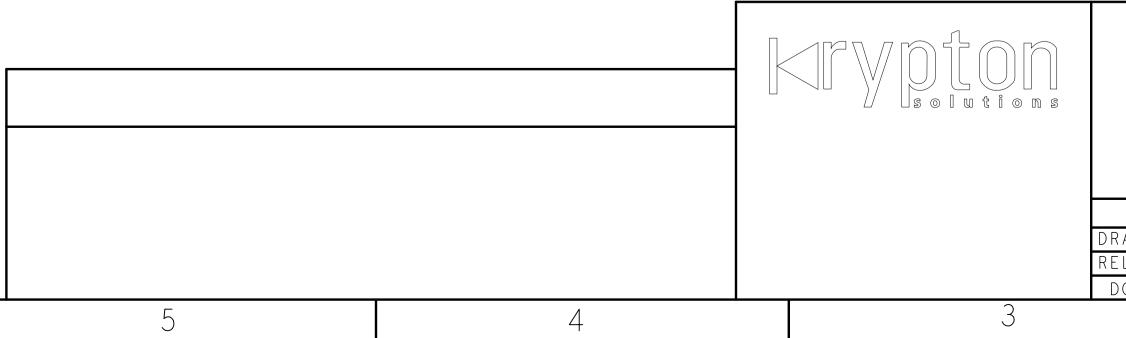


		2		1	
					D
					0
					С
					В
			· · · · · · · · · · · · · · · · · · ·		
		CUSTOMER	ENGINEE		
		TEXAS INSTRUM	IENTS M. PI	EFFERS	А
		BOARD NAME : TID	A - 01238		
		CAN SELECTABLE	TERMINATION	N	
		ASSEMBLY DRAW	ING (TOP SIC	)E)	
APPRO	VALS DATE	SIZE KSID NO.	JOB NO.	, REV.	
DRAWN : LYNN	N WITTER 08-25-16	17364	1 3 0 6 4		
RELEASED: DO NOT S	xxx xx-xx-xx CALE DRAWING	SCALE NONE		EET 1 OF 2	
	SULF DUAMINU	2	511	1	I
		<u> </u>		±	


	8	7	6
D			
С			
B			
A			
	8	7	6

ART	FILM -	ASSY BOT

5	4	3



		2	1	
				D
				С
				B
APPRO DRAWN: Lynn RELEASED: DO NOT S	N WITTER 08-25-16	BOARD NAME:TID CAN SELECTABLE ASSEMBLY DRAW SIZE KSID NO.	ENGINEER MENTS M. PEFFERS DA-01238 TERMINATION ING (BOTTOM SIDE) JOB NO. 130643 REV. A SHEET 2 OF 2 1	A



5	4	3

ART FILM - FABRICATION

	L A Y E R N A M E	DIFFIRENTIAL PAIR IMPEDANCE (OHMS)	DIFF TRACE WIDTH	DIFF TRACE SPACING	SINGLE ENDED IMPEDANCE (OHMS)	SINGLE ENDED TRACE WIDTH	R E F E R E N C E L A Y E R
1	ТОР				50 +/- 10%	0.013"	LAYER 2
2	L2_GND						
3	L3_PWR						
4	BOTTOM						

1:FAB SHOP

## PLACE DRILL

DRILL CHART: TOP to BOTTOM										
ALL UNITS ARE IN MILS										
FIGURE	SIZE	PLATED	QTY							
•	6.0	+ 3 . 0 / - 6 . 0	PLATED	2						
•	8.0			5						
0	10.0			6						
0	10.0	+ 3 . 0 / - 1 0 . 0	PLATED	13						
•	12.0	+ 3 . 0 / - 3 . 0	PLATED	48						
+	38.0	8.0 + 3.0/-3.0		19						
	38.0	+ 3 . 0 / - 3 . 0	PLATED	30						
G	125.0	+2.0/-2.0	NON-PLATED	4						

	5			4		3			2		1		
									<u>design info</u>	DRMATION			
			1		1			· ·		EL PROFI	LING INFORMATION	1)	
L A Y E R N A M E	DIFFIRENTIAL PAIR IMPEDANCE (OHMS)	DIFF TRACE WIDTH	DIFF TRACE SPACING	SINGLE ENDED IMPEDANCE (OHMS)	SINGLE ENDE TRACE WIDTH		NUM MIN	MBER OF LAYERS: . N. TRACK WIDTH: .					
ТОР				50 +/- 10%	0.013"	LAYER 2	MIN	N. CLEARANCE :	X.X MIL				
L2_GND								N. VIA PAD/DRILL					
L3_PWR								. ANNULAR RING 2 ISTRATION TOLERA			HOLES +/- X MIL		
BOTTOM								EDANCE CONTROL:			E TABLE 1		D
							MIX	ED DIELECTRIC:	X NO	YES			
								NINATE MATERIAL :			0.7.11.5.5		
3 NOTES:								FR-4 HIGH Tg	ROGERS 435	20B	OTHER :		
	LLOW THE SOLDER MAS	K REVIEW L	AYERS.					CKNESS: 0.062" +/-10%	0.093"+/-	- 1 0 %	OTHER:		
								ERANCE :		OW & TWI			
											5012C TYPE 3 CLA	SS 2	
								OTHER +/-		OTHER	<pre> + / -</pre>		
								PER THICKNESS (I	,				
							01	UTER:	1/4 OZ. 1/2	2 OZ. X	1.0 OZ 2.0	ΟΖ.	
L CHART H	IERE :										1.0 OZ 2.0		
							1 I	NNER PLANE:	1/4 OZ. 1/2	2 OZ. X	1.0 OZ. 2.0	ΟΖ.	
			DP to BOTT E IN MILS	ОМ			0	THER:					C
	FIGURE SIZE	TOL	ERANCE	PLATED QTY				RD FINISH: ILKSCREEN: X	тор Хвот	TOM			Ũ
	· 6.0 · 8.0		0/-6.0	PLATED 2 PLATED 5			J .	SILKSCREEN COL			D		
	· 10.0 · 10.0		0/-3.0	PLATED 6 PLATED 13									
	· 12.0	+ 3.	0/-3.0	PLATED 48			SC	OLDERMASK: (PER	IPC-6011,6012 TOP X BOT				
	+ <u>38.0</u> 38.0		0/-3.0	PLATED 19 PLATED 30									
	G 125.0	+ 2.	0/-2.0	NON-PLATED 4				SOLDERMASK COL		BLOF			
								THROUGH-HOLE V		D IDFNTI	FIER: ALL × MIL	VIAS	
								VIA FILL USING					
									NO YES		FIER: ALL x MIL	VIAS	
							TH	IEVING ALLOWED:	YES X	NO			
								OARD SURFACE TRE					
								X NICKEL/GOL	D (ENIG)	RGANIC (	OSP) HASL [	ENEPIG	
								IMMERSION		THER			В
								FOR WIRE BONDI	NG :				
								HARD GOLD	SOFT GO	OLD 🗌	PER SUPPLIED A	RTWORK	
							A	DDITIONAL REQUIR	REMENTS:				
								X MICRO-SECTIO	N X TDR REPO	RTS/COUP	ONS X ELECTRIC	AL TEST	
								X CERTIFICATES	OF COMPLIANCE	XRoH	S X UL 94V-0		
							V E	ENDOR MARKING:					
								VENDOR DATE CO	DE, UL, LOGO:	ETCH X	SILKSCREEN B	REAK-AWAY	
								X IN AN C	OPEN AREA 🗌 W	HERE IND	ICATED (SEE DRAV	WING)	
				г									4
									CUSTOMER		ENGINEER		
									TEXAS INS			ILEKJ	
					<u> </u>	solutions			BOARD NAME Can select		-01238 Termination		
													1
									FABRICATI				4
							APPRC DRAWN: Lyn		SIZE KSID NO.		DB NO. 130643	rev A	·
							RELEASED		SCALE NONE			ET 1 OF 1	-
	5			4		3		JUNEL DIVAWING	2		1 J		_
	~							L	_		Ţ		

## **IMPORTANT NOTICE FOR TI REFERENCE DESIGNS**

Texas Instruments Incorporated ('TI') reference designs are solely intended to assist designers ("Designer(s)") who are developing systems that incorporate TI products. TI has not conducted any testing other than that specifically described in the published documentation for a particular reference design.

TI's provision of reference designs and any other technical, applications or design advice, quality characterization, reliability data or other information or services does not expand or otherwise alter TI's applicable published warranties or warranty disclaimers for TI products, and no additional obligations or liabilities arise from TI providing such reference designs or other items.

TI reserves the right to make corrections, enhancements, improvements and other changes to its reference designs and other items.

Designer understands and agrees that Designer remains responsible for using its independent analysis, evaluation and judgment in designing Designer's systems and products, and has full and exclusive responsibility to assure the safety of its products and compliance of its products (and of all TI products used in or for such Designer's products) with all applicable regulations, laws and other applicable requirements. Designer represents that, with respect to its applications, it has all the necessary expertise to create and implement safeguards that (1) anticipate dangerous consequences of failures, (2) monitor failures and their consequences, and (3) lessen the likelihood of failures that might cause harm and take appropriate actions. Designer agrees that prior to using or distributing any systems that include TI products, Designer will thoroughly test such systems and the functionality of such TI products as used in such systems. Designer may not use any TI products in life-critical medical equipment unless authorized officers of the parties have executed a special contract specifically governing such use. Life-critical medical equipment is medical equipment where failure of such equipment would cause serious bodily injury or death (e.g., life support, pacemakers, defibrillators, heart pumps, neurostimulators, and implantables). Such equivalent classifications outside the U.S.

Designers are authorized to use, copy and modify any individual TI reference design only in connection with the development of end products that include the TI product(s) identified in that reference design. HOWEVER, NO OTHER LICENSE, EXPRESS OR IMPLIED, BY ESTOPPEL OR OTHERWISE TO ANY OTHER TI INTELLECTUAL PROPERTY RIGHT, AND NO LICENSE TO ANY TECHNOLOGY OR INTELLECTUAL PROPERTY RIGHT OF TI OR ANY THIRD PARTY IS GRANTED HEREIN, including but not limited to any patent right, copyright, mask work right, or other intellectual property right relating to any combination, machine, or process in which TI products or services are used. Information published by TI regarding third-party products or services does not constitute a license to use such products or services, or a warranty or endorsement thereof. Use of the reference design or other items described above may require a license from a third party under the patents or other intellectual property of the third party, or a license from TI under the patents or other intellectual property of TI.

TI REFERENCE DESIGNS AND OTHER ITEMS DESCRIBED ABOVE ARE PROVIDED "AS IS" AND WITH ALL FAULTS. TI DISCLAIMS ALL OTHER WARRANTIES OR REPRESENTATIONS, EXPRESS OR IMPLIED, REGARDING THE REFERENCE DESIGNS OR USE OF THE REFERENCE DESIGNS, INCLUDING BUT NOT LIMITED TO ACCURACY OR COMPLETENESS, TITLE, ANY EPIDEMIC FAILURE WARRANTY AND ANY IMPLIED WARRANTIES OF MERCHANTABILITY, FITNESS FOR A PARTICULAR PURPOSE, AND NON-INFRINGEMENT OF ANY THIRD PARTY INTELLECTUAL PROPERTY RIGHTS.

TI SHALL NOT BE LIABLE FOR AND SHALL NOT DEFEND OR INDEMNIFY DESIGNERS AGAINST ANY CLAIM, INCLUDING BUT NOT LIMITED TO ANY INFRINGEMENT CLAIM THAT RELATES TO OR IS BASED ON ANY COMBINATION OF PRODUCTS AS DESCRIBED IN A TI REFERENCE DESIGN OR OTHERWISE. IN NO EVENT SHALL TI BE LIABLE FOR ANY ACTUAL, DIRECT, SPECIAL, COLLATERAL, INDIRECT, PUNITIVE, INCIDENTAL, CONSEQUENTIAL OR EXEMPLARY DAMAGES IN CONNECTION WITH OR ARISING OUT OF THE REFERENCE DESIGNS OR USE OF THE REFERENCE DESIGNS, AND REGARDLESS OF WHETHER TI HAS BEEN ADVISED OF THE POSSIBILITY OF SUCH DAMAGES.

TI's standard terms of sale for semiconductor products (<u>http://www.ti.com/sc/docs/stdterms.htm</u>) apply to the sale of packaged integrated circuit products. Additional terms may apply to the use or sale of other types of TI products and services.

Designer will fully indemnify TI and its representatives against any damages, costs, losses, and/or liabilities arising out of Designer's noncompliance with the terms and provisions of this Notice.

> Mailing Address: Texas Instruments, Post Office Box 655303, Dallas, Texas 75265 Copyright © 2016, Texas Instruments Incorporated