
# HALL-ADAPTER-EVM




## **ABSTRACT**



## The HALL-ADAPTER-EVM simplifies prototyping SMT ICs:


The HALL-ADAPTER-EVM supports SOT23-3 (DBZ), TO-92 (LPG), X2SON (DMR), SOT23-5/6 (DBV), DSBGA (YBH) and MSOP-8 (DGK) packages.



# **Usage Instructions:**



**Step 1:** Solder IC(s) to adapter PCB. Also solder any necessary decoupling capacitor needed for the device. Refer to the device data sheet for appropriate decoupling capacitor values. ICs may be hand-soldered or attached with IR or hot air reflow techniques.




**Step 2:** Use long nose pliers to snap terminal strips (Samtec part number TSW-124-07-L-S) into 4 position lengths.


www.ti.com Revision History



**Step 3:** Gently flex panel at score lines to separate boards.



Step 4: Insert terminal strips into a breadboard or spare DIP socket to align pins.



**Step 5:** Position board over pins and solder the connections. Carefully remove from breadboard or DIP socket and complete.

# **1 Revision History**

NOTE: Page numbers for previous revisions may differ from page numbers in the current version.

Changes from Revision B (July 2021) to Revision C (October 2021)	Page
Changed Step 1 of the HALL-ADAPTER-EVM Usage Instructions	1
Changes from Revision A (April 2020) to Revision B (July 2021)	Page
Updated the numbering format for tables, figures and cross-references throughout the document	1
Changes from Revision * (November 2017) to Revision A (April 2020)	Page
Changed Usage Instructions format to follow other ADAPTER-EVM guides	1

## IMPORTANT NOTICE AND DISCLAIMER

TI PROVIDES TECHNICAL AND RELIABILITY DATA (INCLUDING DATA SHEETS), DESIGN RESOURCES (INCLUDING REFERENCE DESIGNS), APPLICATION OR OTHER DESIGN ADVICE, WEB TOOLS, SAFETY INFORMATION, AND OTHER RESOURCES "AS IS" AND WITH ALL FAULTS, AND DISCLAIMS ALL WARRANTIES, EXPRESS AND IMPLIED, INCLUDING WITHOUT LIMITATION ANY IMPLIED WARRANTIES OF MERCHANTABILITY, FITNESS FOR A PARTICULAR PURPOSE OR NON-INFRINGEMENT OF THIRD PARTY INTELLECTUAL PROPERTY RIGHTS.

These resources are intended for skilled developers designing with TI products. You are solely responsible for (1) selecting the appropriate TI products for your application, (2) designing, validating and testing your application, and (3) ensuring your application meets applicable standards, and any other safety, security, regulatory or other requirements.

These resources are subject to change without notice. TI grants you permission to use these resources only for development of an application that uses the TI products described in the resource. Other reproduction and display of these resources is prohibited. No license is granted to any other TI intellectual property right or to any third party intellectual property right. TI disclaims responsibility for, and you will fully indemnify TI and its representatives against, any claims, damages, costs, losses, and liabilities arising out of your use of these resources.

TI's products are provided subject to TI's Terms of Sale or other applicable terms available either on ti.com or provided in conjunction with such TI products. TI's provision of these resources does not expand or otherwise alter TI's applicable warranties or warranty disclaimers for TI products.

TI objects to and rejects any additional or different terms you may have proposed.

Mailing Address: Texas Instruments, Post Office Box 655303, Dallas, Texas 75265 Copyright © 2022, Texas Instruments Incorporated