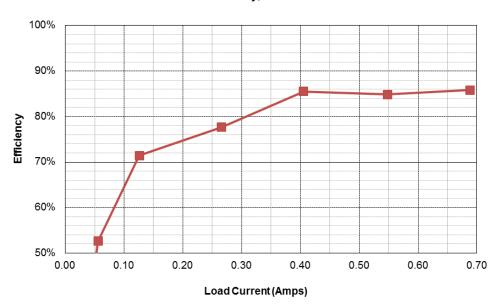
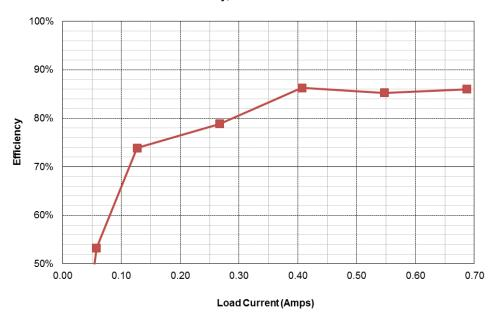
All measurement taken with UMEC UT38806S transformer, 700 mA load, 48 V input and 20 MHz BWL unless noted.

#### **Efficiency**

## PMP21002 Rev A Efficiency, UMEC UT38806S Transformer



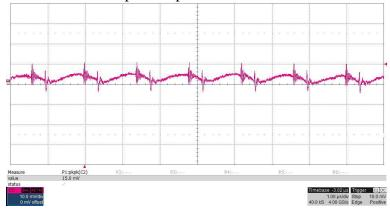
#### PMP21002 Rev A Efficiency, Mentech TOEP07-0167SG Transformer



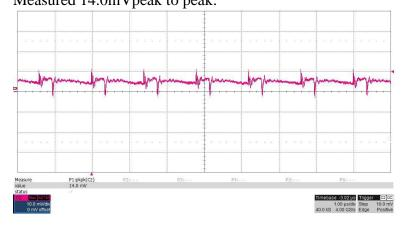
## **Ripple and Noise**

Output Ripple at C9, 10mV/div, 1usec/div

Measured 15.0mVpeak to peak:

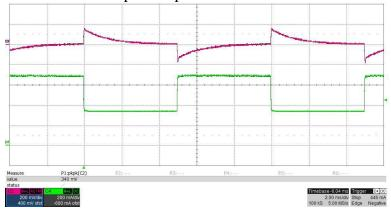


Input Ripple at C4, 10mV/div, 1usec/div Measured 14.0mVpeak to peak:



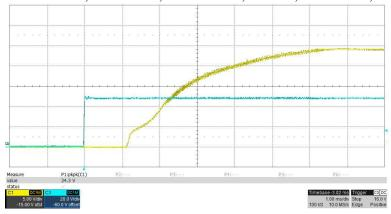
## **Dynamic Loading**

350mA to 700mA load step; 100mA/usec, 200mV/div, 200mA/div, 2msec/div Measured 340mV peak to peak:

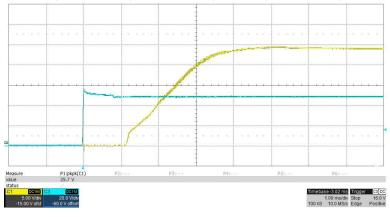


## **Turn On Response**

700mA load, 1msec/div; CH1: Vout, 5V/div; CH2: Vin, 20V/div:

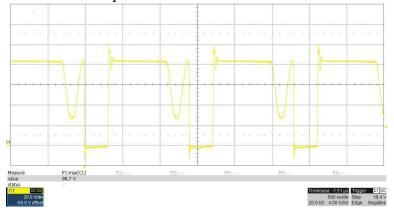


0A load, 1msec/div; CH1: Vout, 5V/div; CH2: Vin, 20V/div:

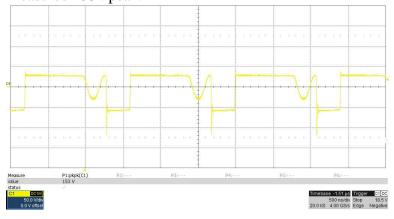


## Waveforms

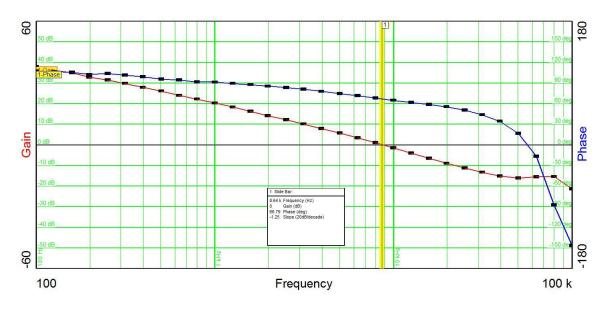
Q1 Drain to PGND, 57V input, 700mA load, 20V/div, 500nsec/div, 750MHz bandwidth Measured 98.7Vpeak:



D1 Anode to GND, 57V input, 700mA load, 50V/div, 500nsec/div, 750MHz bandwidth Measured 153Vpeak:



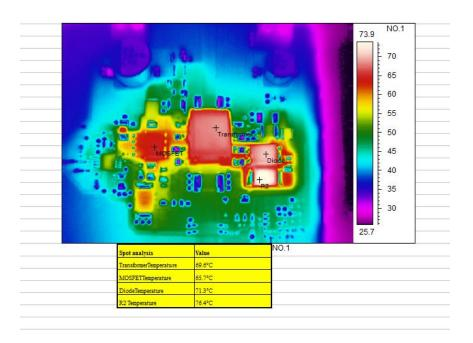
## **Loop Stability**



BW = 8.6KHz PM = 66 Degrees GM = 15dB

# TEST REPORT 08-09-2017

## **Thermal Plot**



## **Photo**



#### IMPORTANT NOTICE AND DISCLAIMER

TI PROVIDES TECHNICAL AND RELIABILITY DATA (INCLUDING DATASHEETS), DESIGN RESOURCES (INCLUDING REFERENCE DESIGNS), APPLICATION OR OTHER DESIGN ADVICE, WEB TOOLS, SAFETY INFORMATION, AND OTHER RESOURCES "AS IS" AND WITH ALL FAULTS, AND DISCLAIMS ALL WARRANTIES, EXPRESS AND IMPLIED, INCLUDING WITHOUT LIMITATION ANY IMPLIED WARRANTIES OF MERCHANTABILITY, FITNESS FOR A PARTICULAR PURPOSE OR NON-INFRINGEMENT OF THIRD PARTY INTELLECTUAL PROPERTY RIGHTS.

These resources are intended for skilled developers designing with TI products. You are solely responsible for (1) selecting the appropriate TI products for your application, (2) designing, validating and testing your application, and (3) ensuring your application meets applicable standards, and any other safety, security, or other requirements. These resources are subject to change without notice. TI grants you permission to use these resources only for development of an application that uses the TI products described in the resource. Other reproduction and display of these resources is prohibited. No license is granted to any other TI intellectual property right or to any third party intellectual property right. TI disclaims responsibility for, and you will fully indemnify TI and its representatives against, any claims, damages, costs, losses, and liabilities arising out of your use of these resources.

TI's products are provided subject to TI's Terms of Sale (https://www.ti.com/legal/termsofsale.html) or other applicable terms available either on ti.com or provided in conjunction with such TI products. TI's provision of these resources does not expand or otherwise alter TI's applicable warranties or warranty disclaimers for TI products.

Mailing Address: Texas Instruments, Post Office Box 655303, Dallas, Texas 75265 Copyright © 2021, Texas Instruments Incorporated